Prescription Medication Misuse and Public Perceptions in Los Angeles County:



Findings from the 2022 Community Needs Assessment

Health Outcomes and Data Analytics Division Substance Abuse Prevention and Control Bureau Los Angeles County Department of Public Health



April 2024

Table of Contents

| Acknowledgements | i |
|--|----|
| Executive Summary | ii |
| Introduction | 1 |
| Los Angeles County | 4 |
| Sample Demographics (N=9,221) | 5 |
| Geographic Distribution of Sample (N=8,980) | 7 |
| Prevalence of Rx Medication Misuse | 8 |
| Age of Initiation | 9 |
| Easy Access | 10 |
| Type of Rx Medication Misused | 11 |
| Source of Rx Medication Misused | 12 |
| Rx Misuse Among Close Friends | 13 |
| Rx Misuse Among Family Members | 14 |
| Perceived Easy Access | 15 |
| Perceived Risk of Youth Harm | 16 |
| Perceived Risk of Adult Harm | 17 |
| Perceived Peer Disapproval | 18 |
| Unused Rx Medication | 19 |
| Safe Disposal | 20 |
| Attitudes Toward Sharing Rx Medications | 21 |
| Summary of Findings | 22 |
| Appendix A: Final Analysis Sample | 27 |
| Appendix B: Prevalence of Rx Medication Misuse | |
| Appendix C: Age of Initiation | |
| Appendix D: Easy Access | |
| Appendix E: Type of Rx Medication Misused | 31 |
| Appendix F: Source of Rx Medication Misused | |
| Appendix G: Rx Misuse Among Close Friends | 34 |
| Appendix H: Rx Misuse Among Family Members | 35 |

| Appendix I: Perceived Easy Access | 36 |
|--|----|
| Appendix J: Perceived Risk of Youth Harm | 37 |
| Appendix K: Perceived Risk of Adult Harm | |
| Appendix L: Perceived Peer Disapproval | |
| Appendix M: Unused Rx Medications | 40 |
| Appendix N: Safe Disposal of Rx | 41 |
| Appendix O: Attitudes Towards Sharing Rx Medications | 43 |

Ruben Chavez

Sagar Patel

Sandy Logan

Sarah Blanch

Sarah Redfield

Sharon Burnom

Sokhom Phou

Susan Tang

Susan Wood

Stephanie Zapata

Tearmesha Jacobs

Terrance Wortham

Teresa Montes-Montalvo

Sinclair Lor

Shantanishia Battiste

Sarah Lee

Sabrina Navarette

Special thanks to the Community Needs Assessment (CNA) Workgroup members from SAPC-contracted prevention service agencies for their participation in the project conception, planning, survey design and development, pilot testing, community outreach, participant recruitment, and data collection, as well as the participating agencies for their enormous effort in data collection and making the project possible.

CNA Workgroup members included:

Adan Jimenez Albert Melena Alexandra Cervantes Alfredo Santiago Allyson Weinhold Anai Arroyo Angel Sanchez Angelica Hernandez Bryan Zaragoza Hurtado Carly Lopez Carolina Hooker Chanthy Yi Charles Porter Chelsea McElwee Christina Tuman Claudia Hathcock **Claudia Robles**

Cynthia Silva Fasiat Agaba Cynthia Spears Fernando Centeno Daniel Hanaya Gabriel Botello **Gregory Peralta** David Bryant Denise Sandez **Ginny Aliaga** Dianna Malak Lopez Gloria Perez Donna Heydar Graciela Ramirez-Alvarado Eden Aberra Hanna Yi Edgar Sebastian Heather Longridge Edith Zamora Hira Khalid Elba Aguilar Hugo Blanco Enrique Carmona Irene Lim Enrique Topete Irving Quinonez Erica Park Jaer Chikeruba Erica Winston Janice Rooths Erika Tate Janiel Jones Farimah Fiali Jared Chapman

Asian American Drug Abuse Program Avalon Carver Community Center Behavioral Health Services Cambodian Association of America Change Lanes Youth Support Services Child and Family Center Children's Hospital Los Angeles Community Coalition for Substance Abuse Prevention & Treatment Day One Helpline Youth Counseling, Inc.

Jazmine Pamintuan Jeanne Shimatsu Jeannette Hughes Jenifer Harris Jessica Abaya Jessica Garcia Jolan Dawson Jose Magana Jospeh McLellan Julia Vong Katherine Yeom Keisha Como Kevin Shon Kim Guevara Kristina Johnson Kristine Lloyd-Tangermann Lilia Onate

an Linda Gingras Lisbeth Garcia Lisbeth Garcia Lizbeth Alvarado Lizbeth Vivar Lorena Velasque Luis Ramirez Marianna Hernan Marlene Marroqu Marlon Pascual Martha Dorantes Melanie To Michael Browning Miriam Ruiz Monica Portillo Nancy Lopez ngermann Nancy Santiago Nare Nazaryan

Norma Yoquez Paulla Elmore Lorena Velasquez Peter Bippus Marianna Hernandez Quinn Tran Marlene Marroquin Rafael Vasquez Ragini Vazirani Martha Dorantes Rangell Oruga Regina Lee Michael Browning **Richard Pablo Bis Riley Kelly Rith Thach** Robert Aguirre Rosalyn Son Rosie Mainella

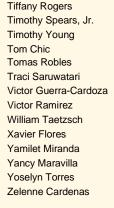
Naty Jacobo

Nicole Sun

Nicolas Patino

Participating agencies included:

Institute for Public Strategies Korean American Family Services Koreatown Youth & Community Center Los Angeles County Office of Education Friday Night Live National Council on Alcoholism and Drug Dependence of East San Gabriel and Pomona Valleys National Council on Alcoholism and Drug Dependence of the San Fernando Valley Pacific Clinics Parents Anonymous People Coordinated Services of Southern California Phoenix House of Los Angeles Prototypes Pueblo Y Salud San Fernando Valley Partnership, Inc. Social Model Recovery Systems, Inc. South Central Prevention Coalition Special Services for Groups Tarzana Treatment Centers The Wall Las Memorias Project Watts Healthcare Foundation, Inc.





Executive Summary

Prevalence and Use Behaviors

- Among Los Angeles County (LAC) residents aged 12 and older, 12.7% reported ever misusing prescription (Rx) medication (e.g., pain relievers, sedatives/ benzodiazepines, stimulants) at least once in their lifetimes.
- The prevalence of current Rx medication misuse (at least once in the past 30 days) among LAC residents aged 12 and older was 2.1%.
- On average, those who misused Rx medication in the past month did so for 9 days out of 30.
- The average age of first misuse of Rx medication among LAC residents aged 12 and older was 21 years. Of those who ever misused (PWMRx¹), 38.1% first misused Rx medication before age 18.
- Among respondents who had misused Rx medication, 50.3% had misused opioids, 40.2% had misused sedatives, and 23.5% had misused stimulants.
- Overall, 10.7% indicated having close friends who misuse Rx medication, while 10.0% indicated having family members who misuse.

Accessibility/Availability

- Over half (57.8%) of LAC residents aged 12 or older perceived that prescription pain medication would be easy to access around their neighborhood, with PWMRx indicating perceptions of greater access than non-PWMRx (63.9% vs. 56.7%, respectively).
- Among those who had ever misused Rx medication, nearly half (47.9%) reported that it was easy for them to access prescription medication without a prescription.

- PWMRx most commonly obtained their prescription medication from friends (40.6%), followed by doctors (25.3%), home (23.4%), dealers/illegally (22.4%),
- Nearly one-fifth (19.6%) of LAC residents aged 12 and older reported they have unused or expired (left-over) Rx medication where they live. This figure was slightly higher among those who had misused Rx medication (20.9%) than those who had not misused Rx medication (19.4%).

Risk Perceptions and Attitudes

- Of LAC residents aged 12 or older, 69.0% perceived that it is a great risk for youth to misuse prescription medication 1-2 times per week (i.e., regular misuse).
- Of LAC residents aged 18 or older, 68.3% perceived that it is a great risk for adults to misuse prescription medication 1-2 times per week (i.e., regular misuse).
- PWMRx were less likely than non-PWMRx to perceive that regular Rx medication misuse is a great risk for youth (58.7% vs. 70.4%) and adults (57.0% vs. 70.2%).
- Of LAC residents aged 12 or older, 86.3% indicated that their close friends would disapprove of them misusing prescription medication. This perception of peer disapproval was more pronounced in non-PWMRx (88.8%) than in PWMRx (69.8%).
- Of LAC residents 12+ years of age, 14.0% indicated that they would either "agree" or "strongly agree" that it is okay to share used or expired (left-over) Rx medication with family or friends who need them.
- LAC residents aged 12 and older believed the best ways to dispose of unused Rx medication was to drop them off at drop-off locations or take-back events (34.0%) or at safe drug sheriff stations (26.4%). However, many believed that flushing them down the toilet (23.9%) and throwing them in the trash (23.4%) were the best ways to dispose of them.



¹ "PWMRx" indicates a person who has ever misused prescription medication, while "non-PWRx" indicates no previous misuse.

Purpose

The Community Needs Assessment (CNA) was a communitywide effort to address the current data gap for smaller regions, specific topics, and underrepresented demographic groups related to prescription (Rx) medication misuse and associated problems and perceptions, and to identify disparities and potential risk or protective factors to target communities in Los Angeles County (LAC). The CNA provides a comprehensive profile of substance use problems that will facilitate community prevention service providers, other stakeholders, and policymakers in making informed decisions about prioritizing problems, strategic planning, and resource allocation for implementing solutions to address the needs of the target communities.

CNA Workgroup

The CNA Workgroup was established to oversee and conduct the CNA, to ensure geographic and sociodemographic coverage, and to conduct the CNA in a culturally competent way throughout the process. The CNA Workgroup was comprised of representatives from the Health Outcomes and Data Analytics (HODA) Division and Prevention Services Division at the LAC Department of Public Health (DPH), Substance Abuse Prevention and Control (SAPC) Bureau, and SAPC-contracted community prevention service providers. The CNA Workgroup was led by HODA Division and worked closely together in the project conception, planning, survey design and development, pilot testing, community outreach, participant recruitment, and data collection.

Research Ethics

The CNA project was approved by the LAC DPH Institutional Review Board.

Adaptation of 2017 CNA

This survey tool was adapted from the first round of the CNA (2017) which included questions about Rx medication misuse and marijuana use. The current CNA tool preserved the wording of previous items as much as possible, while also revising and extending some items (e.g., attitudes about sharing Rx medication) and expanding the scope of the survey to also include questions about methamphetamine, alcohol, and heroin.

Survey Tool

The survey was a comprehensive 72-item questionnaire that included questions about a variety of substances including: methamphetamine, alcohol, heroin, marijuana, and prescription medications. Along with asking about usage behaviors, perceived accessibility and risk, the survey also included sociodemographic and geographic questions. Paper (about 20-30 minutes) and online Qualtrics (about 10-15 minutes) versions of the CNA were available in English, Spanish, Chinese, Korean, Armenian, and Khmer. Several questions on the youth survey (aged 12-17) were worded differently from the adult survey (aged 18+).

The misuse (i.e., non-medical use) of Rx medications was defined as any use of Rx medications without a doctor's prescription, in greater amounts than prescribed, more often than prescribed, or for any reason other than what the doctor prescribed them for. Prescription medications included pain killers (e.g., OxyContin, Vicodin, Percocet); sedatives (e.g., Benzodiazepine, Ambien, Xanax, Valium); and stimulants (e.g., Adderall, Ritalin, Concerta).



Participant Recruitment

The prevention providers promoted the CNA efforts by mailing SAPC support letters to school administrators and community and business leaders, and by distributing flyers and delivering presentations to prevention agencies, community centers, public events, and other public places (e.g., libraries). In exchange for taking the survey, all participants were offered a \$20 gift card to Amazon, Starbucks, Subway, or Target.

Data Collection

From August 2022 to February 2023, SAPC-contracted prevention service providers administered the survey to a diverse sample of youth and adult participants across LAC from a wide array of community settings, including schools, after-school programs, college campuses, shopping plazas, grocery stores, strip malls, coffee shops, parks, libraries, neighborhood council meetings, public and senior housing developments, churches, farmer's markets, health/resource fairs, health and social services waiting rooms, veteran/low-income housing, community events, government buildings, and YMCAs. Note that much of the youth data was collected outside of the school setting.

Population Weights

Sampling weights accounting for differences in the age, sex, race/ethnicity, and geographic distribution between the sample and population were calculated based on the LAC Internal Services Department's Population Estimates for LAC Tract-City and Countywide Statistical Area Splits (2022). These sampling weights were applied to the sample data to reduce sampling error and to produce estimates representative of the population. Sampling weights could not be calculated for demographic groups not available in the population data. Therefore, population estimates for some demographic groups, such as the transgender group, were not provided in this report. For Service Provider Area (SPA) and Supervisorial District (SD) population estimates, we allocated sample zip code data to respective SPA and SD based on the proportion of census block population distribution and subsequently calculated sampling weights.

Analytic Sample

After applying the exclusion criteria of individuals <12 years of age and individuals indicating a residency outside of Los Angeles County, we compiled our final sample of 9,221 surveys that were collected by SAPC-contracted prevention providers. Of those 9,221 surveys, records with missing values for any of the population weighting variables (i.e., age, sex, race/ethnicity, zip code) were excluded (N=1,098) from further analysis due to ineligibility for population weighting. The final analysis sample consisted of 8,123 surveys. All missing and unknown response values were excluded from individual calculations where applicable. Estimates with a large proportion of missing values for some categories (e.g., sexual orientation) should be interpreted with caution.

Statistical Methods

Estimates and their variances were calculated using statistical procedures PROC SURVEYFREQ and PROC SURVEYMEANS. Criteria for determining that the estimate is statistically stable included a relative standard error (RSE) less than 30% and a sample size for subgroup analyses \geq 30.

Estimates that do not meet these statistical criteria may still be appropriate for planning or policy purposes. Thus, the minimum criteria for RSE were applied and estimates with RSE between



Introduction (Cont.)

30%-50% were reported with an asterisk and note¹. The estimates with RSE greater than 30% and/or sample size < 30 were also not suppressed so that underrepresented populations could be visible in our data. Please interpret with caution. All RSEs were based on non-missing values.

Report Organization

This report provides an overview of the findings of the countywide CNA, including prevalence of prescription medication misuse; misuse behaviors; perceived risk, accessibility, and availability within LAC communities. Results are presented for LAC overall, geographic region (SPA and SD) and by demographics. Key findings are presented in the *Executive Summary* section, and a detailed summary of the findings are presented at the end of the report. Detailed result tables with confidence intervals for all items in the main report are presented in *Appendices A-O*. Statistically significant differences in the estimates between groups can be assessed by examining the confidence intervals; if they do not overlap then the difference is thought to be statistically significant.

Data for Native Hawaiian and other Pacific Islanders (NHOPI, N = 46), American Indian/Alaska Native (Al/AN, N = 39) and those indicating "Other" as their racial identity (N = 46) were presented only for prevalence indicators and excluded in all other instances due to the small numbers of respondents indicating they had ever misused prescription medication (N < 15), which was required for most downstream questions. This cutoff was determined via a data-driven approach.

Despite the exclusion, we acknowledge the significance of data pertaining to AI/AN, NHOPI, and "Other race" communities for program and policy planning purposes. As such data for these groups are available upon request.

Limitations of CNA

The convenience sampling method may not result in a representative sample of the general LAC population. Non-response bias may be present. All data collected were self-reported, which may not accurately reflect actual misuse, related behaviors, or perceptions. Thus, the results should be interpreted with caution.



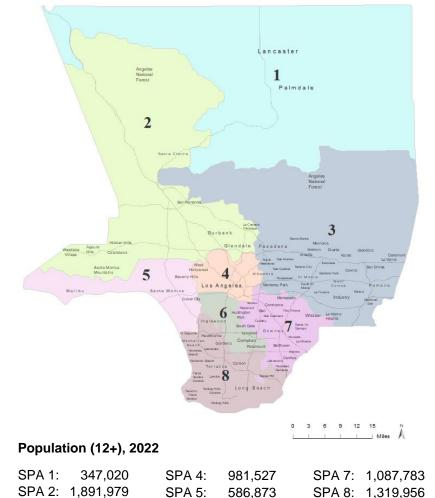


¹ Utah Department of Health. (2005). *Report of Guidelines for Data Result Suppression.* https://ibis.health.utah.gov/ibisph-view/pdf/resource/DataSuppression.pdf

Los Angeles County

Service Planning Areas

Los Angeles County (LAC) has been divided into 8 Service Planning Areas (SPA) due to its large size. The Department of Public Health (DPH) develops and provides relevant public health and clinical services targeted to the specific health needs of the residents in these geographic areas.



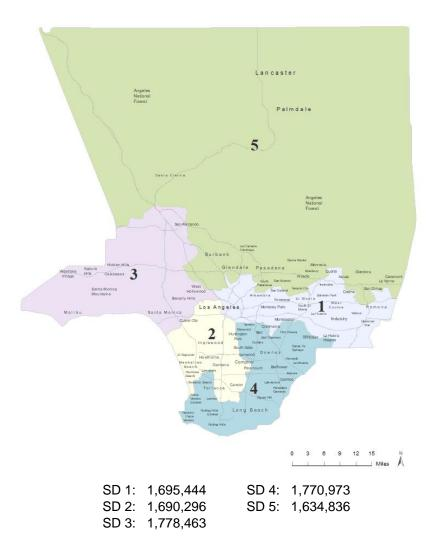
SPA 6:

837,922

SPA 3: 1,516,952

Supervisorial Districts

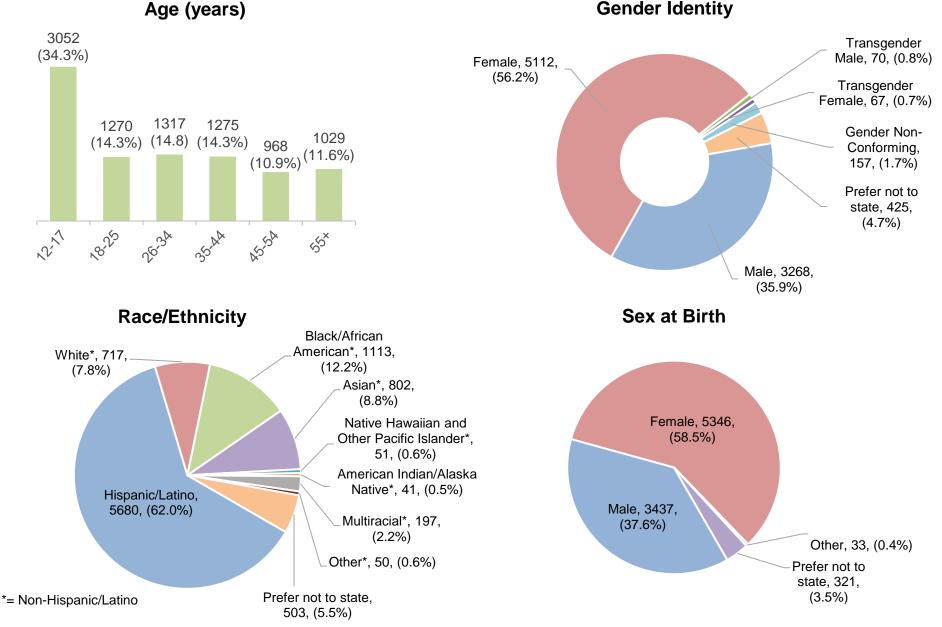
Los Angeles County (LAC) is divided into 5 Supervisorial Districts (SD), with each County Supervisor representing a district of approximately 2 million people.



Population data citation: County of Los Angeles, Internal Services Department, Information Technology Service, Urban Research-GIS Section, July 1, 2022, Population Estimates (provisional) for Los Angeles County Tract-City and Countywide Statistical Area Splits by Age, Sex and Race/Ethnicity, Los Angeles, CA, March 2023. SPA and SD geographies integrated in by Population Health Assessment Team, Office of Health Assessment and Epidemiology. The population of 12 years and above processed by GIS section, Health Outcomes and Data Analytics (HODA) at SAPC.



Sample Demographics (N=9,221)



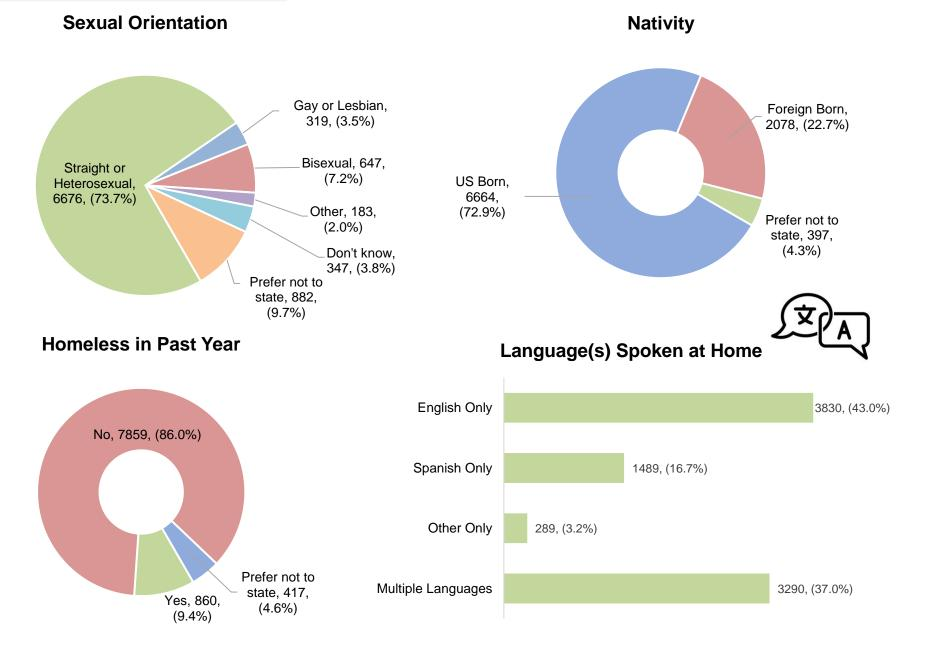
Gender Identity

Notes: "Multiracial" indicates that more than one race was selected. Percentages are based on non-missing values and may not sum to 100% due to rounding.

Since gender identity (including "transgender") information was not available for sampling weights, sex was used in subsequent analyses. In addition, records with missing values on any of the weighting variables (i.e., age, sex, race/ethnicity, zip code) were excluded (N= 1,098) in the final analysis sample (N = 8,123). Please refer to Appendix A for the demographics of the final analysis sample.



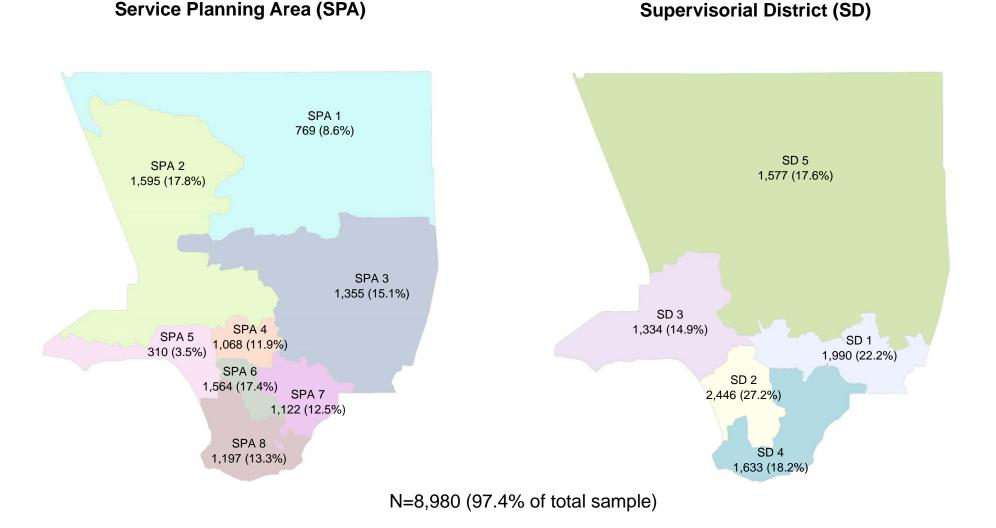
Sample Demographics (Cont.)



Notes: Records with missing values on any of the weighting variables (i.e., age, sex, race/ethnicity, zip code) were excluded (N= 1,098) in the final analysis sample (N = 8,123). Please refer to Appendix A for the demographics of the final analysis sample.

6

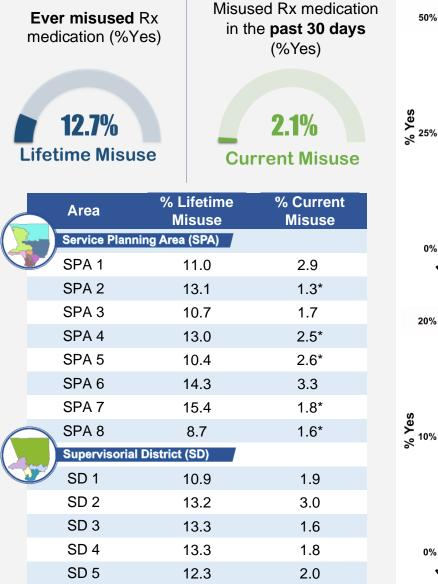
Geographic Distribution of Sample (N=8,980)



Notes: We allocated sample zip code data to respective SPA and SD based on the proportion of census block population distribution. 97.4% of respondents (N=8,980) provided their current residence zip codes. Please refer to Appendix A for the geographic distribution of the final analysis sample.



Prevalence of Rx Medication Misuse

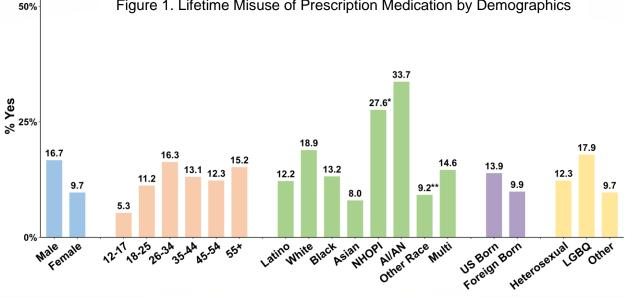


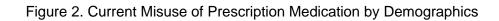
Notes: Data for Native Hawaiian and other Pacific Islanders (NHOPI), American Indian/Alaska Natives (AI/AN) and "Other" are reported here but are subsequently excluded for all other variables due to small sample size of those indicating lifetime misuse of prescription Rx (N < 15).

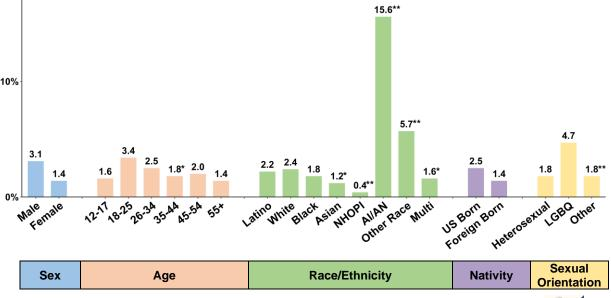
"Other" sexual orientation includes "other" and "prefer not to answer".

* The estimate is for planning and policy purposes (RSE is between 30% and 50%);

** The estimate is statistically unstable (RSE >50%); Interpret with caution.





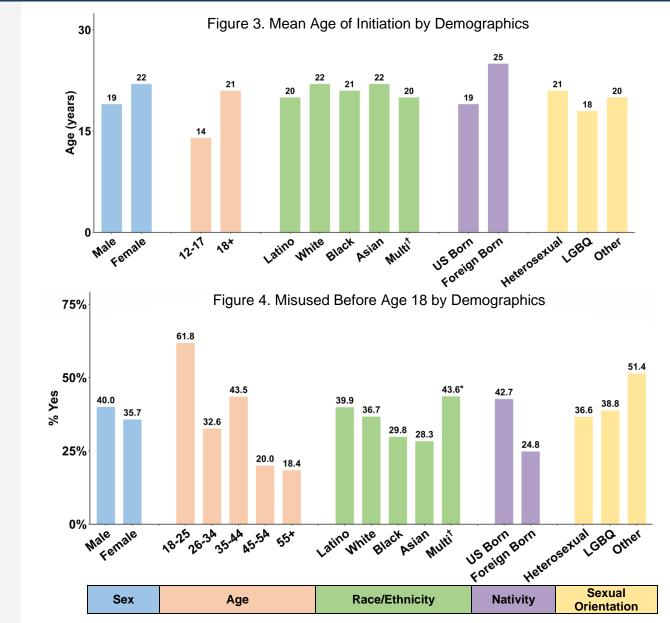


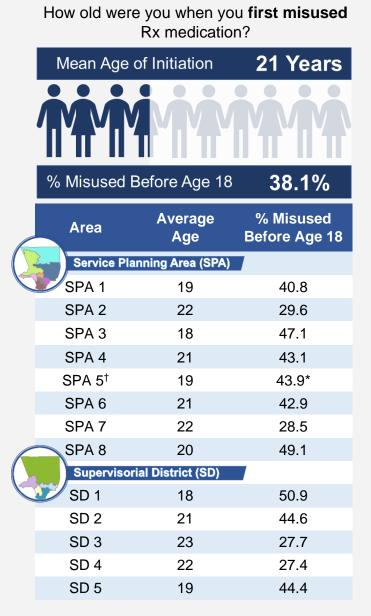
On average, those who misused Rx medication in the past month did so for 9 days out of 30. (Frequency of misuse by demographics not presented in figures due to small sample size).



Figure 1. Lifetime Misuse of Prescription Medication by Demographics

Age of Initiation

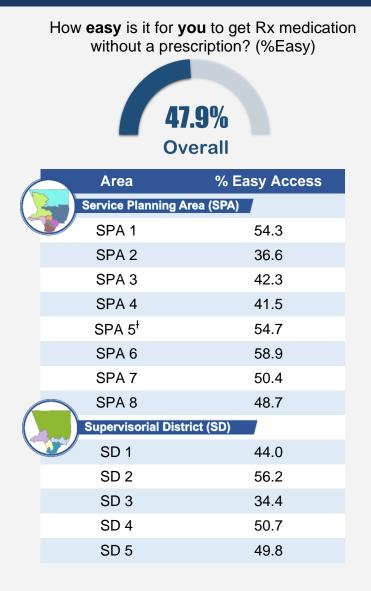




Notes: Only those who had ever misused Rx medication were asked this question. * The estimate is for planning and policy purposes (RSE is between 30% and 50%); + The estimate is statistically unstable (sample size < 30); Interpret with caution.



Easy Access



%

75% 57.7 55.1 52.6 51.6 52.8 52.2 51.9 51.8 49.0 50.2 Easy Access 49.5 42.1 41.7 41.1 35.2 33.2 30.4* 25% 21.7* Bon. Heterosexual GBQ Other US Born Born 0% non Female Male N2-11 18-25 28-34 35-44 45-54 55* Latino White Black Asian Multi Sexual Sex Age **Race/Ethnicity** Nativity Orientation

Figure 5. Easy Access by Demographics



Notes: Only those who had ever misused Rx medication were asked this question. Easy Access includes response options "Very Easy" and "Somewhat Easy". * The estimate is for planning and policy purposes (RSE is between 30% and 50%); + The estimate is statistically unstable (sample size < 30);

Interpret with caution.



Type of Rx Medication Misused

Opioids
50.3%

Sedatives
40.2%

Stimulants
23.5%

Don't Know
22.2%

Other
9.6%

What type of prescription medication[‡] have you ever misused? (%)

Notes: Only those who had ever misused prescription medication were asked this question. Respondents selected all choices that applied.

^{*}Opioids include OxyContin, Vicodin, and Demerol.

Sedatives include Xanax, Valium, and Ativan.

Stimulants include Adderall, Ritalin, and Dexedrine.

* The estimate is for planning and policy purposes (RSE is between 30% and 50%);

**The estimate is statistically unstable (RSE >50%); + The estimate is statistically unstable (sample size < 30);

Interpret with caution.

| Table 1. Common | Prescription | Medications | Misused b | v Demographics |
|-----------------|--------------|-------------|-----------|----------------|
| | | | | |

| | Opioids | Sedatives | Stimulants | Don't Know | Other | |
|--------------------|-------------|-----------|------------|-------------------|--------|-------------------|
| | | | | | | |
| | | | | cription Medi | | , , |
| _ | | 1st | 2nd | 3rd | 4th | 5th |
| Sex | | | | | | |
| Male | | 57.6 | 38.3 | 20.0 | 19.9 | 8.4 |
| Female | | 42.7 | 40.5 | 28.3 | 25.2 | 11.1 |
| Age | | | | | | |
| 12-17 | | 45.0 | 35.0 | 32.0 | 20.2 | 7.6 [*] |
| 18-25 | | 44.9 | 37.5 | 26.6 | 23.4 | 11.8 [*] |
| 26-34 | | 46.8 | 44.5 | 35.1 | 22.6 | 10.7* |
| 35-44 | | 71.1 | 43.9 | 25.2 | 12.3 | 8.9* |
| 45-54 | | 70.9 | 30.7 | 15.6 [*] | 11.3* | 10.1* |
| 55+ | | 36.9 | 32.0 | 31.9 | 9.9* | 7.0 [*] |
| Race/Et | hnicity | | | | | |
| Latino | | 46.1 | 35.4 | 24.9 | 21.5 | 11.4 |
| White | | 62.6 | 60.2 | 33.1 | 13.0* | 5.0 [*] |
| Black | | 58.8 | 32.6 | 19.4 [*] | 9.7* | 3.5* |
| Asian | | 54.3 | 52.3 | 42.8 | 21.8* | 9.7** |
| Multi [†] | | 59.8 | 58.5 | 45.3* | 10.7** | 6.8** |
| Nativity | | | | | | |
| US Borr | 1 | 56.0 | 43.8 | 27.0 | 16.8 | 8.6 |
| Foreign | Born | 34.3 | 31.9 | 31.4 | 15.5 | 9.6* |
| Sexual (| Orientation | | | | | |
| Heteros | exual | 53.1 | 41.0 | 22.3 | 21.8 | 6.7 |
| LGBQ | | 48.8 | 41.9 | 31.2 | 18.1 | 17.0 [*] |
| Other | | 35.8 | 22.4* | 21.9 [*] | 20.5** | 10.4* |



Source of Rx Medication Misused

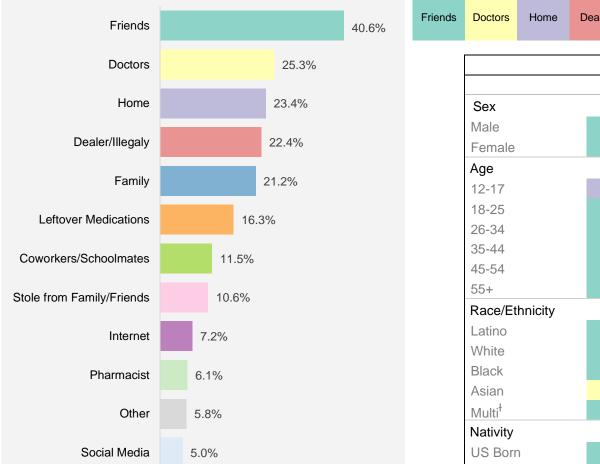


Table 2. Source of Prescription Medication Misused by Demographics

Work/

| [| Doctors | Home | Dealer | Family | Leftover | School | Stole | Inter | net Pharm | nacy Other | N | | |
|---|-------------------------|------------|--------|--------|----------|--------------------|-------|--------|--------------------------|-------------------------|---|--|--|
| _ | | | | | | | | | | | | | |
| | Most Common Sources (%) | | | | | | | | | | | | |
| | | | 1st | 2n | d 3r | d 4 | th | 5th | 6th | 7th | | | |
| | Sex | | | | | | | | | | | | |
| Ν | Nale | | 39.3 | 26. | 0 24 | .2 22 | 2.3 | 19.4 | 13.6 | 11.5 | | | |
| F | emale | | 42.4 | 26. | 7 24 | .8 23 | 3.4 | 22.6 | 17.6 | 11.4 | | | |
| A | Age | | | | | | | | | | | | |
| 1 | 2-17 | | 32.1 | 25. | 2 22 | . <mark>2</mark> 1 | 5.8 | 15.0* | 14.4 [*] | 14.2 [*] | | | |
| 1 | 8-25 | | 31.0 | 27. | 2 25 | .7 19 | 9.0 | 16.6 | 16.5 | 13.4 [*] | | | |
| 2 | 26-34 | | 56.5 | 22. | 3 19 | .2 18 | 3.5 | 17.3 | 15.3 | 12.1 [*] | | | |
| 3 | 35-44 | | 37.9 | 32. | 0 31 | .7 30 |).2 | 22.3 | 21.5 | 18.5 | | | |
| 4 | 15-54 | | 42.4 | 33. | 5 29 | .8 2 | 7.2 | 23.8 | 15.0 [*] | 14.6 [*] | | | |
| 5 | 55+ | | 36.7 | 33. | 0 18 | .8 1 | 7.5 | 9.6* | 7 .6 [*] | 7.1** | | | |
| F | Race/Et | hnicity | | | | | | | | | | | |
| L | atino | | 37.2 | 23. | 6 22 | .0 2 | 1.5 | 19.3 | 13.6 | 11.6 | | | |
| ٧ | Vhite | | 57.3 | 42. | 3 32 | .6 2 [.] | 7.6 | 23.9 | 22.9 | 17.4 | | | |
| E | Black | | 44.2 | 21. | 1* 19. | 8 [*] 19 | 9.5 | 16.1* | 13.9 [*] | 7.6 [*] | | | |
| A | Asian | | 29.8 | 27. | 4 26 | .0 2 | 5.7 | 19.1* | 17.4 [*] | 13.5** | | | |
| Ν | /lulti [†] | | 55.4 | 50. | 4 44 | .2 33 | 3.7* | 28.2* | 24.5** | 22.8 [*] | | | |
| Ν | lativity | | | | | | | | | | | | |
| ι | JS Borr | ì | 44.3 | 25. | 4 24 | .3 22 | 2.5 | 22.0 | 17.7 | 12.9 | | | |
| F | oreign | Born | 28.0 | 27. | 9 26 | 5 18 | 3.4 | 12.4* | 11.5 | 8.6* | | | |
| S | Sexual C | Drientatio | on | | | | | | | | | | |
| ŀ | leteros | exual | 42.6 | 26. | 8 24 | .0 2 | 1.8 | 20.8 | 16.4 | 11.1 | | | |
| L | GBQ | | 39.6 | 24. | 0 23 | .7 18 | 3.9 | 17.8 | 16.9 | 16.6 [*] | | | |
| C | Other | | 43.1 | 21.4 | 4* 21. | 2* 17 | 7.1* | 14.7** | 12.0 [*] | 11.0 [*] | | | |

Notes: Only those who had ever misused prescription medication were asked this question. Respondents selected all choices that applied.

Where did/do you obtain prescription medication that you have misused? (%)

Adult surveys included the option of "coworkers", while youth surveys included the option "schoolmates".

"Other" responses included "Prison", "Streets", "Mexico", "Prefer not to state", etc. * The estimate is for planning and policy purposes (RSE is between 30% and 50%);

** The estimate is statistically unstable (RSE >50%);

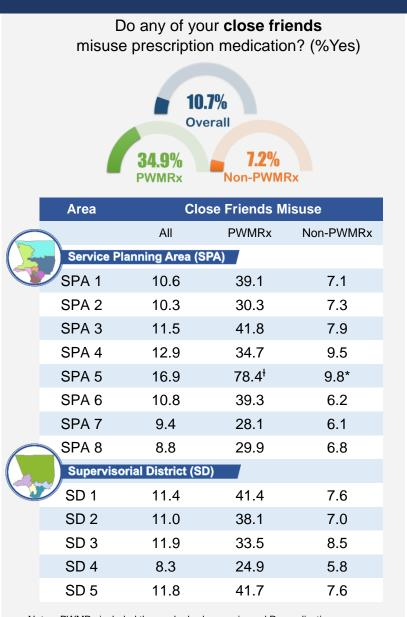
+ The estimate is statistically unstable (rec > 500,6);

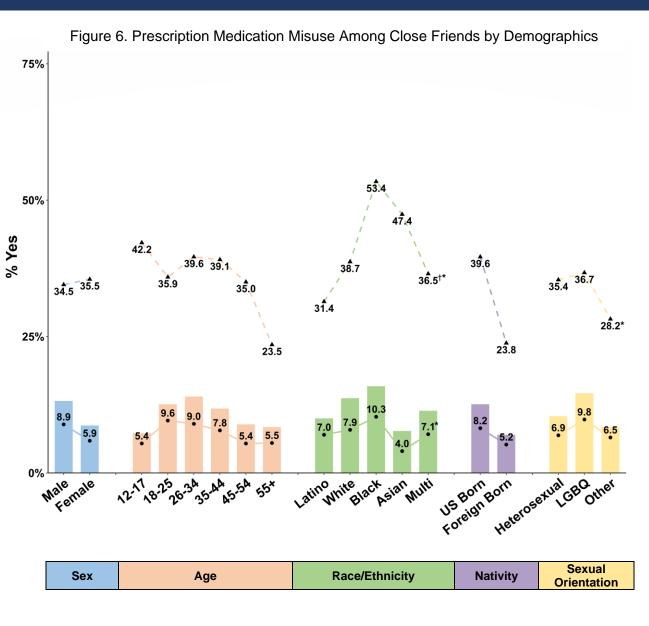
Interpret with caution.



Social

Rx Misuse Among Close Friends





--- Non-PWMRx --- Non-PWMRx

Notes: PWMRx included those who had ever misused Rx medication. Non-PWMRx included those who had never misused Rx medication.

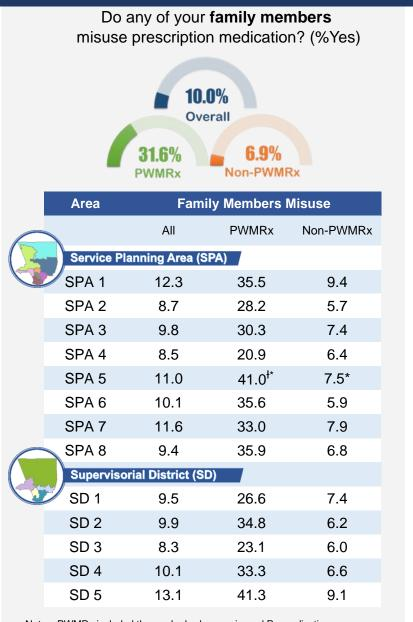
* The estimate is for planning and policy purposes (RSE is between 30% and 50%);

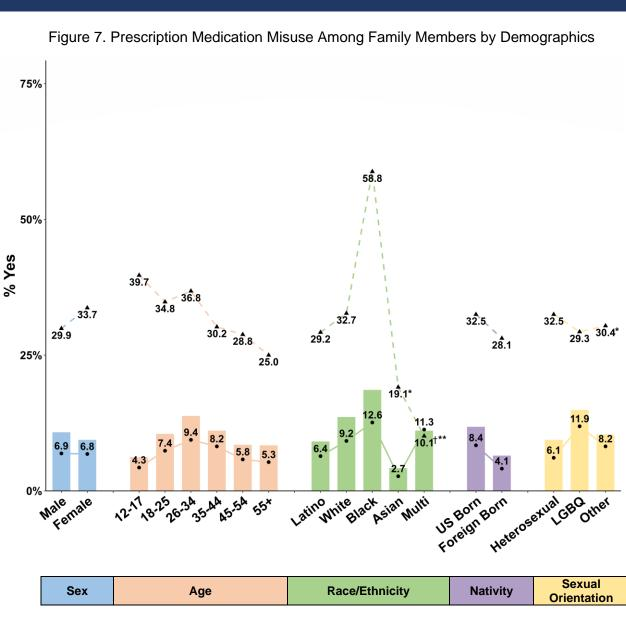
** The estimate is statistically unstable (RSE > 50%);

+ The estimate is statistically unstable (sample size < 30); Interpret with caution.



Rx Misuse Among Family Members





Notes: PWMRx included those who had ever misused Rx medication.

Non-PWMRx included those who had never misused Rx medication. * The estimate is for planning or policy purposes (RSE is between 30% and 50%);

** The estimate is statistically unstable (RSE > 50%);

The estimate is statistically unstable (RSE > 50%),

Interpret with caution.



--- Non-PWMRx ---- Non-PWMRx

Perceived Easy Access

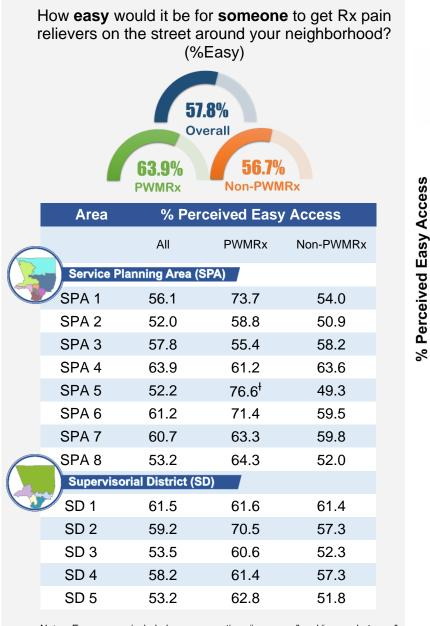


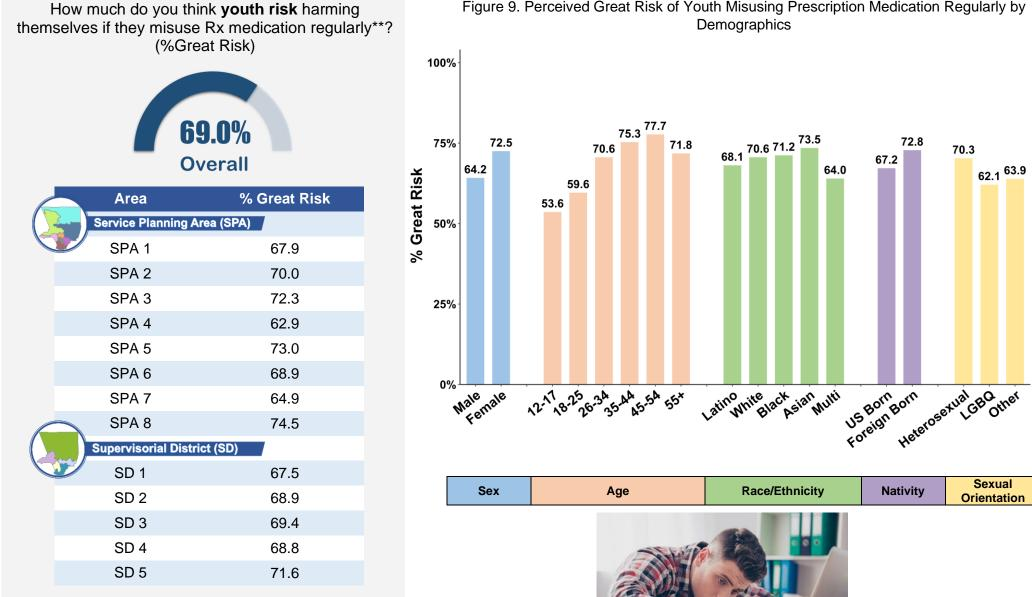
Figure 8. Perceived Easy Access to Prescription Medication by Demographics 100% 76.8 76.2 75% 72.4 70.9 70.3 65.2 63.8 63.9 61.7 60.4 59.9 58,9 58.4 58.3 57.5 56.5 57.3 57.9 55.1 55.6 52.6 51.3 49.0 49.1 50% 45.0 25% n but Heterosexual GBO ther 0% ForeignBorn Female US Born Latinownite Black Asian Multi Male N2 1 182 26 34 35 44 55 54 55* Sexual Sex Age **Race/Ethnicity** Nativity Orientation

--- A--- PWMRx — Non-PWMRx



Notes: Easy access included response options "very easy" and "somewhat easy". PWMRx included those who had ever misused Rx medication. Non-PWMRx included those who had never misused Rx medication. + The estimate is statistically unstable (sample size < 30); Interpret with caution.

Perceived Risk of Youth Harm



Notes: **Regular Rx medication misuse was defined as misusing Rx medication at least once or twice a week. Risk perception by misuse history is available in the Appendix J.



Sexual

Orientation

62.1 ^{63.9}

Figure 9. Perceived Great Risk of Youth Misusing Prescription Medication Regularly by

Perceived Risk of Adult Harm

69.5

64.7

59.7

Sexual

Orientation

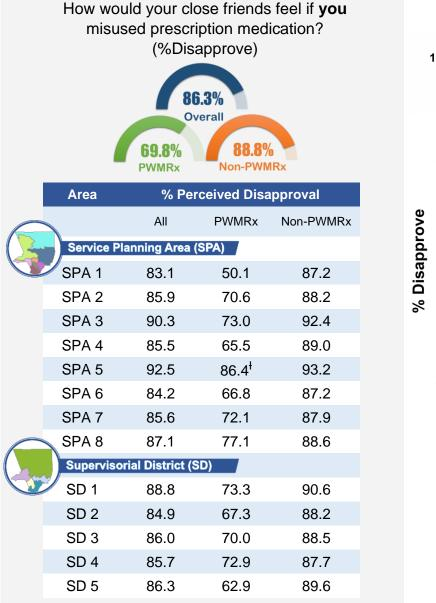


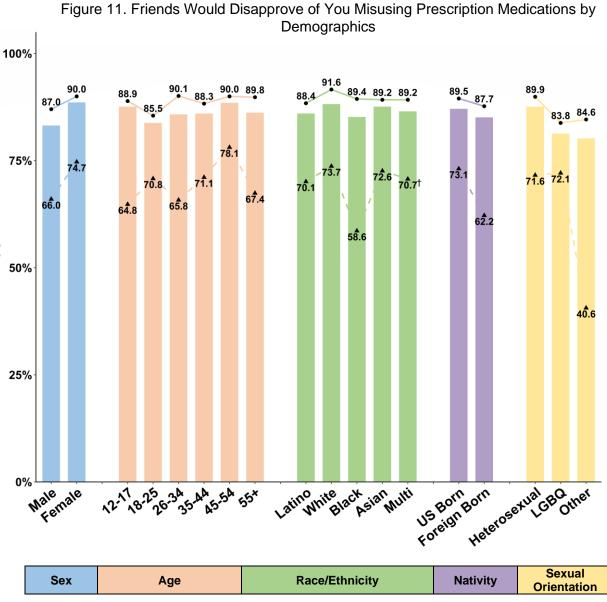
Notes: **Regular Rx medication misuse was defined as misusing Rx medication at least once or twice a week. Only adult surveys (age 18+) included this question Risk perception by misuse history is available Appendix K.

How much do you think adults risk harming

Figure 10. Perceived Great Risk of Adults Misusing Prescription Medication Regularly by

Perceived Peer Disapproval





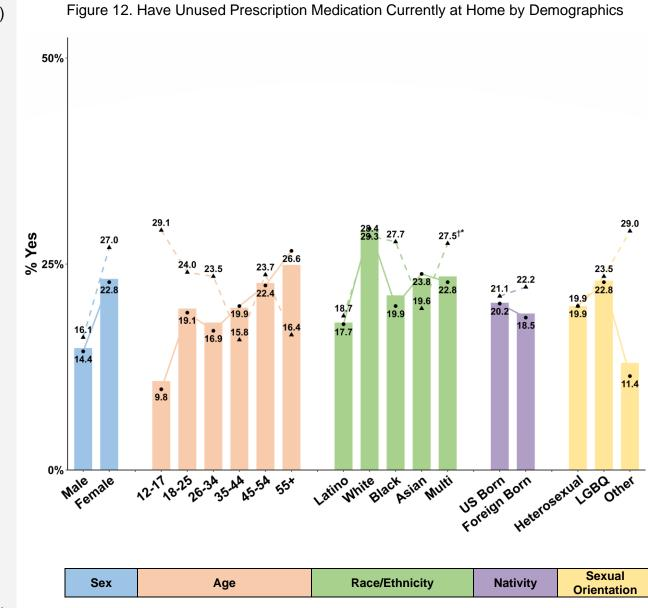
Notes: Disapproval included response options "strongly disapprove" and "disapprove". PWMRx included those who had ever misused Rx medication.

Non-PWMRx included those who had never misused Rx medication.

+ The estimate is statistically unstable (sample size < 30); Interpret with caution.



Unused Rx Medication



Do you **currently** have **unused or expired** (left-over) Rx medication where you live? (%Yes)



| | Area | | %Yes | |
|---|-------------|------------------|-------------------|-----------|
| E | | All | PWMRx | Non-PWMRx |
| | Service Pla | anning Area (| SPA) | |
| | SPA 1 | 16.9 | 31.9 | 15.0 |
| | SPA 2 | 21.9 | 21.9 | 22.0 |
| | SPA 3 | 20.7 | 28.4 | 19.8 |
| | SPA 4 | 19.2 | 21.9 | 18.9 |
| | SPA 5 | 38.8 | 65.7 [†] | 35.7 |
| | SPA 6 | 16.4 | 14.0 | 16.6 |
| | SPA 7 | 17.1 | 13.2 | 17.5 |
| C | SPA 8 | 21.4 | 26.5 | 21.0 |
| | Supervisor | rial District (S | SD) | |
| | SD 1 | 18.9 | 21.2 | 18.6 |
| | SD 2 | 19.1 | 17.2 | 19.4 |
| | SD 3 | 22.6 | 30.5 | 21.5 |
| | SD 4 | 17.4 | 14.7 | 17.4 |
| | SD 5 | 22.5 | 27.9 | 21.8 |

Notes: PWMRx included those who had ever misused Rx medication. Non-PWMRx included those who had never misused Rx medication.

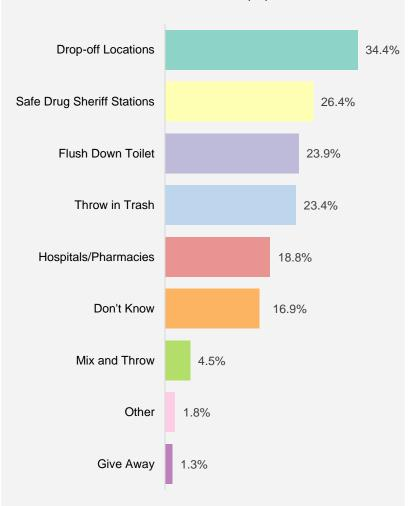
* The estimate is for planning or policy purposes (RSE is between 30% and 50%); + The estimate is statistically unstable (sample size < 30);

Interpret with caution.



Safe Disposal

What do you think are the best ways to **dispose** of unused or expired (left-over) prescription medications? (%)



Notes: Respondents selected all choices that applied. "Mix and throw" is defined as mixing with other materials (e.g., cat litter) and throwing in the trash.

"Other" responses included "keep them", "sell them", "harm reduction locations", etc. *The estimate is for planning and policy purposes (RSE is between 30% and 50%);

** The estimate is statistically unstable (RSE > 50%);

Interpret with caution.

Table 3. Best Ways to Dispose Left-over Prescription Medications by Demographics

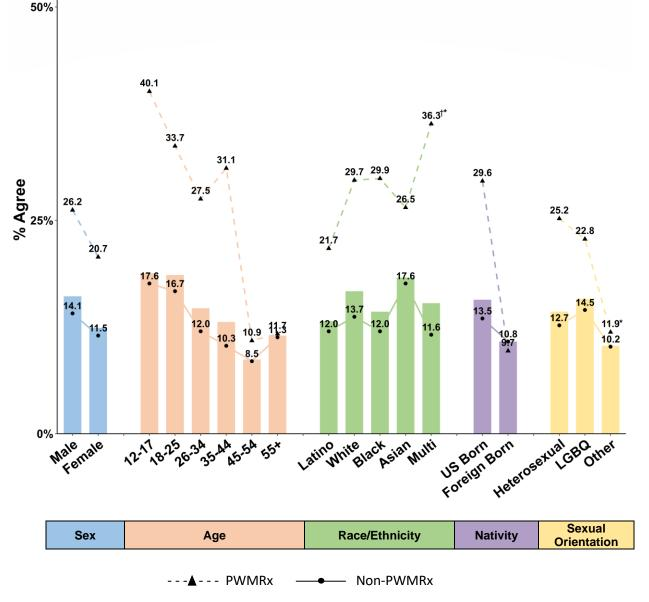
| Drop-off Locations | Safe Drug Sheriff Stations | Flush Down Toilet | Throw in Trash | | oital/ macy Do | on't Know | Mix and Throw | 0 | ther | Give Away |
|-----------------------|----------------------------------|-------------------------|-------------------|---------|-------------------|-----------|------------------|-------|-------|------------------|
| | | | Ν | /lost C | ommon | Ways c | f Dispos | al (% |) | |
| | | 1st | 2nd | 3rd | 4th | 5th | 6th | 7th | 8th | 9th |
| Sex | | | | | | | | | | |
| Male | | 31.8 | 25.9 | 23.9 | 23.1 | 19.0 | 18.3 | 3.5 | 2.0 | 1.5 |
| Female | | 36.3 | 26.9 | 24.4 | 22.9 | 19.1 | 15.2 | 5.2 | 2.0 | 0.8 |
| Age | | | | | | | | | _ | |
| 12-17 | | 37.7 | 33.3 | 24.4 | 24.4 | 23.1 | 17.1 | 6.1 | 1.5 | 1.2 |
| 18-25 | | 32.4 | 29.5 | 27.0 | 25.6 | 18.5 | 17.1 | 5.0 | 2.4* | 1.5 [*] |
| 26-34 | | 30.6 | 29.3 | 27.7 | 24.6 | 20.4 | 16.0 | 4.6 | 1.2* | 0.9* |
| 35-44 | | 37.2 | 25.0 | 24.2 | 18.5 | 16.8 | 16.6 | 3.8 | 1.1* | 1.0* |
| 45-54 | | 39.7 | 21.8 | 21.0 | 17.8 | 16.6 | 14.0 | 3.0 | 1.9 | 1.1* |
| 55+ | | 41.9 | 23.7 | 22.5 | 20.1 | 15.3 | 14.7 | 4.9 | 4.2 | 0.8* |
| Race/Eth | nicity | | | | | | | | | |
| Latino | | 32.7 | 25.0 | 24.6 | 24.1 | 17.9 | 17.7 | 4.2 | 1.9 | 1.1 |
| White | | 46.5 | 32.2 | 21.7 | 19.5 | 16.5 | 11.4 | 6.1 | 1.9* | 1.4* |
| Black | | 34.1 | 31.6 | 23.8 | 19.4 | 18.4 | 16.3 | 3.7 | 2.6* | 1.0* |
| Asian | | 37.3 | 37.1 | 25.6 | 24.8 | 18.5 | 13.4 | 5.6 | 3.6 | 0.1** |
| Multi | | 35.5 | 33.9 | 29.2 | 27.3 | 26.6 | 16.7 | 9.3* | 1.4** | 0.6** |
| Nativity | | | | | | | | | | |
| US Born | | 34.4 | 29.6 | 25.0 | 24.5 | 19.4 | 15.9 | 4.8 | 1.7 | 1.3 |
| Foreign E | Born | 34.2 | 21.9 | 21.2 | 20.1 | 18.8 | 17.0 | 4.1 | 2.2 | 1.3 |
| Sexual C | rientation | | | | | | | | | |
| Heterose | xual | 35.7 | 27.2 | 23.1 | 22.5 | 19.1 | 15.8 | 4.2 | 1.8 | 1.2 |
| LGBQ | | 32.7 | 30.4 | 29.9 | 28.5 | 20.8 | 16.4 | 6.6 | 2.9 | 1.9* |
| Other | | 26.5 | 24.7 | 24.7 | 23.3 | 16.4 | 15.5 | 4.9 | 1.3** | 0.3** |



Attitudes Toward Sharing Rx Medications



Figure 13. Attitudes Towards Sharing Prescription Medication by Demographics



Notes: Agreement included the options "agree" and "strongly agree". PWMRx included those who had ever misused prescription medication. Non-PWMRx included those who had never misused prescription medication. * The estimate is for planning or policy purposes (RSE is between 30% and 50%); + The estimate is statistically unstable (sample size < 30); Interpret with caution.



Summary of Findings

Prevalence of Prescription (Rx) Medication Misuse

- Among Los Angeles County (LAC) residents aged 12 and older, 12.7% reported ever misusing prescription medication (e.g., Rx pain relievers, sedatives/benzodiazepines, stimulants) at least once in their lifetimes.
- The prevalence of current Rx medication misuse (at least once in the past 30 days) among LAC residents aged 12 and older was 2.1%. This was higher than that reported in the 2022 National Survey on Drug Use and Health (NSDUH), in which 1.6% of the US population 12 and older reported misusing Rx medication at least once in the past month.
- Lifetime medication misuse was highest among males (16.7%), those aged 26-34 (16.3%), AI/AN individuals (33.7%), US Born (13.9%), and LGBQ individuals (17.9%).
- Current medication misuse was highest among males (3.1%), young adults aged 18-25 (3.4%), US Born (2.5%), and LGBQ individuals (4.7%).
- The prevalence of lifetime Rx medication misuse among youth aged 12-17 was 5.3%. This figure was lower than that reported in the Youth Risk Behavior Survey (YRBS) from 2021, in which 11.7% of high school students in the Los Angeles Unified School District reported lifetime misuse of prescription medication.
- The prevalence of current Rx medication misuse among youth aged 12-17 was 1.6%. This was higher than that reported for the same age group in the 2022 NSDUH (0.6%).
- Service Planning Area (SPA) 7 reported the highest prevalence of lifetime misuse of prescription medication (15.4%), followed by SPA 6 (14.3%), SPA 2 (13.1%), SPA 4 (13.0%), SPA 1 (11.0%), SPA 3 (10.7%), SPA 5 (10.4%), and SPA 8 (8.7%).

• Supervisorial District (SD) 2 reported the most respondents currently misusing Rx medication (3.0%), while SD 3 reported the fewest (1.6%).

Frequency of Misuse

• On average, those who misused Rx medication in the past month did so for 9 out of 30 days.

Age of Initiation

- The average age of first misuse of prescription medication among LAC residents aged 12 and older was 21 years; 38.1% of PWMRx¹ first misused prescription medication before age 18.
- Nearly half (49.1%) of PWMRx from SPA 8 first misused Rx medication before the age of 18, while 28.5% of those in SPA 7 first misused before age 18.
- SD 1 reported the highest percentage of those first misusing Rx medication under the age of 18 (50.9%), followed by SD 2 (44.6%), SD 5 (44.4%), SD 3 (27.7%), and SD 4 (27.4%).

Accessibility

- Of those who misused prescription medication at least once in their lifetime, 47.9% reported that prescription medication was somewhat or very easy for them to obtain without a prescription.
- Among youth aged 12-17 who misused prescription medication at least once, 52.6 % reported prescription medication was easy for them to obtain without a prescription.

¹ "PWMRx" indicates a person who has ever misused prescription medication, while "non-PWMRx" indicates someone who has never misused prescription medication.



- SPA 6 reported the highest prevalence of PWMRx who indicated it was easy for them to obtain prescription medication without a prescription (58.9%), followed by SPA 5 (54.7%)[†], SPA 1 (54.3%), SPA 7 (50.4%), SPA 8 (48.7%), SPA 3 (42.3%), SPA 4 (41.5%), and SPA 2 (36.6%).
- SD 2 had the highest prevalence of PWMRx who reported it was easy for them to obtain prescription medication without a prescription (56.2%), followed by SD 4 (50.7%), SD 5 (49.8%), SD 1 (44.0%), and SD 3 (34.4%).

Type of Rx Misused

- Among respondents who ever misused Rx medication, 50.3% misused opioids, 40.2% misused sedatives, and 23.5% misused stimulants.
- Opioids were the most common type of Rx medication misused among the following groups: males (57.6%), youth aged 12-17 (45.0%), those aged 35-44 (71.1%), those aged 45-54 (70.1%), Latino individuals (46.1%), White individuals (62.6%), Black/African-American individuals (58.8%), Multiracial individuals (59.8%)⁺, US Born (55.4%), heterosexual individuals (52.5%), and LGBQ individuals (48.8%).
- Sedatives were the most common type of Rx medication misused among females (42.7%), those ages 18-25 (44.7%), those ages 26-34 (46.8%), and Asian individuals (54.3%).
- Compared to others in their demographic groups, the following indicated the highest prevalence of misusing stimulants: females (28.3%), those aged 26-34 (35.1%), Multiracial individuals (45.3%)^{1*}, US Born (27.0%), and LGBQ individuals (31.2%).

Source of Non-Prescribed Medication

- PWMRx most commonly obtained their prescription medication that they had misused from friends (40.6%), doctors (25.3%), home (23.4%), dealers/illegally (22.4%), and family members (21.2%). "Other" (5.8%) and social media (5.0%) internet accounted for the smallest portion among all sources.
- Friends were the most common source of obtaining prescription medication that was misused for all demographic groups, except youth (ages 12-17), Asian individuals, and those of "Other" sexual orientation. Specifically, youth (12-17) and "Other" sexual orientation indicated home as the most common source (32.1% and 43.1%, respectively). Asian individuals indicated doctors as the most common source (29.8%).
- While only 10.6% of all those who misused Rx medication indicated stealing from friends and family, this source was much more common in youth ages 12-17 (25.2%)
- PWMRx who were born in the United States were more than twice as likely to indicate a dealer as a source of their misused medication than those born outside the United States (25.4% vs. 11.5%).

Rx Medication Misuse Among Close Friends

- About one-tenth (10.7%) of LAC residents aged 12 and older had close friends who misuse prescription medication
- PWMRx were more likely than non-PWMRx² to have close friends who misuse prescription medication (34.9% vs. 7.2%).

someone who has misused.



 $[\]ensuremath{\textbf{t}}$ The estimate is statistically unstable (sample size < 30); Interpret with caution.

^{* *}The estimate is for planning or policy purposes (RSE is between 30% and 50%); Interpret with caution. ² "Non-PWMRx" indicates a person who has never misused Rx medication, while "PMWRx" indicates

- Reports of having close friends who misuse prescription medication were highest among males (13.2%), adults aged 26-34 (14.0%), Black/African-American individuals (15.9%), those born in the US (12.6%), and LGBQ individuals (14.6%), compared to others in their demographic groups.
- Reports of having close friends who misused prescription medication were highest in SPA 5 (16.9%), followed by SPA 4 (12.9%), SPA 3 (11.5%), SPA 6 (10.8%), SPA 1 (10.6%), SPA 2 (10.3%), SPA 7 (9.4%), and SPA 8 (8.8%).
- Reports of having close friends who misused prescription medication were highest in SD 3 (11.9%), followed by SD 5 (11.8%), SD 1 (11.4%), SD 2 (11.0%), and SD 4 (8.3%).

Rx Medication Misuse Among Family Members

- One-tenth (10.0%) of LAC residents aged 12 and older had family members who misused prescription medication. Those who have misused prescription medication (PWMRx) were more likely than non-PWMRx (those who have not misused) to have family members who misuse prescription medication (31.6% vs. 6.9%)
- Reports of having family members who misuse prescription medication were highest among males (10.8%), adults aged 26-34 (13.8%), Black/African-American individuals (18.6%), those born in the US (11.8%), and LGBQ individuals (14.9%), compared to others in their demographic groups.
- SPA 1 (12.3%) reported the highest prevalence of having family members who misuse prescription medication, followed by SPA 7 (11.6%), SPA 5 (11.0%), SPA 6 (10.1%), SPA 3 (9.8%), SPA 8 (9.4%), SPA 2 (8.7%), and SPA 4 (8.5%).
- SD 5 (13.1%) reported the highest prevalence of having family members who misuse prescription medication, followed by SD 4 (10.1%), SD 2 (9.9%), SD 1 (9.5%), and SD 3 (both 8.3%).

Perceived Accessibility

- Among LAC residents aged 12 and older, 57.8% indicated that prescription pain medication was either "very easy" or "somewhat easy" to obtain on the streets around their neighborhood. This perception was more pronounced for those who had ever misused prescription medication (63.9%) than for those who had never misused prescription medication (56.7%).
- Among youth (ages 12-17), 50.5% indicated that prescription pain medication was easy to access in their neighborhood.
- Compared to others in their demographic groups, the following were the most likely to report that prescription pain medication was easy to access: females (61.5%), those ages 45-54 (60.3%), Black/African-American individuals (62.4%), Foreign Born (59.8%), and LGBQ individuals (58.3%).
- Respondents from SPA 4 were the most likely to indicate that prescription pain medication was easy to obtain (63.9%), followed by SPA 6 (61.2%), SPA 7 (60.7%), SPA 3 (57.8%), SPA 1 (56.1%), SPA 8 (53.2%), SPA 5 (52.2%), and SPA 2 (52.0%).
- Respondents from SD 1 were most likely to indicate that prescription medication was easy to obtain (61.5%), followed by SD 2 (59.2%), SD 4 (58.2%), SD 3 (53.5%), and SD 5 (53.2%).

Perceived Risk of Youth – Regular Rx Medication Misuse

- Of LAC residents aged 12 and older, 69.0% perceived regular Rx medication misuse (1-2 times per week) to be a great risk for youth.
- Perceptions of great risk for youth were more pronounced for those who had not misused prescription medication, as



Summary of Findings (Cont.)

compared to those who had misused (non-PWMRx: 70.4% vs. PWMRx: 58.7%).

- Compared to others in their respective demographic groups, males (64.2%), youth aged 12-17 (53.6%), Latino individuals (68.1%), US Born (67.2%) and LGBQ individuals (62.1%) were least likely to perceive regular Rx medication misuse to be a great risk for youth.
- SPA 8 (74.5%) had the highest percentage of those perceiving regular Rx medication misuse to be a great risk for youth, followed by SPA 5 (73.0%), SPA 3 (72.3%), SPA 2 (70.0%), SPA 6 (68.9%), SPA 1 (67.9%), SPA 7 (64.9%) and SPA 4 (62.9%).
- SD 5 (71.6%) had the highest percentage of those perceiving regular Rx medication misuse to be a great risk for youth, followed by SD 3 (69.4%), SD 2 (68.9%), SD 4 (68.8%), and SD 1 (67.5%).

Perceived Risk of Adults – Regular Rx Medication Misuse

- Of LAC residents aged 18 and older, 68.3% perceived regular misuse of prescription medication (1-2 times per week) to be a great risk for adults.
- Those who had ever misused prescription medication (PWMRx) were less likely to indicate great risk for regular adult misuse than those who had never misused prescription medication (PWMRx: 57.0% vs. non-PWMRx: 70.2%).
- Compared to others in their respective demographic groups, males (65.1%), those aged 18-25 (58.5%), Multiracial individuals (61.4%), and LGBQ individuals (59.7%) were least likely to perceive regular misuse of prescription medication to be a great risk for adults.

- SPA 1 was the mostly likely to perceive regular misuse of prescription medication to be a great risk for adults (71.9%), followed by SPA 3 (71.0%), SPA 5 (70.6%), SPA 8 (69.6%), SPA 6 (68.5%), SPA 4 (67.8%), SPA 7 (66.3%), and SPA 2 (65.8%).
- SD 5 (72.0%) was the most likely to perceive regular Rx medication misuse to be a great risk for adults, followed by SD 4 (68.8%), SD 2 (68.4%), SD 1 (66.9%), and SD 3 (66.8%).

Perceived Social Disapproval

- Of LAC residents aged 12 and older, 86.3% perceived that their close friends would either disapprove or strongly disapprove if they misused prescription medication.
- People who have misused prescription medication (PWMRx) were less likely to think their close friends would disapprove of their prescription medication misuse (69.8%) as compared to those who have not misused prescription medication (88.8%).
- Compared to others in their respective demographic groups, the following had the highest prevalence of perceiving that their close friends would disapprove of them if they misused prescription medication: females (88.6%), those aged 45-54 (88.5%), White individuals (88.2%), US Born (87.1%), and heterosexual individuals (87.6%).
- Respondents from SPA 5 were most likely to perceive disapproval from close friends if they misused prescription medication (92.5%), followed by SPA 3 (90.3%), SPA 8 (87.1%), SPA 2 (85.9%), SPA 7 (85.6%), SPA 4 (85.5%), SPA 6 (84.2%), and SPA 1 (83.1%).



Summary of Findings (Cont.)

 Respondents from SD 1 were most likely to perceive disapproval from close friends if they misused prescription medication (88.8%), followed by SD 5 (86.3%), SD 3 (86.0%), SD 4 (85.7%), and SD 2 (84.9%).

Unused Rx Medications

- Nearly one-fifth (19.6%) of LAC residents aged 12 and older reported they have unused or expired (left-over) Rx medication where they live.
- Compared to others in their respective demographic categories, the following reported the highest prevalence of having used or expired Rx medication where they lived: females (23.2%). White individuals (29.1%), US Born (20.3%), and LGBQ individuals (23.0%).
- Having unused or expired Rx medication where they live increased with age from 10.8% among those aged 12-17 to 24.9% among those aged 55 and older.
- SPA 5 (38.8%) had the highest percentage of respondents who reported having unused or expired Rx medication where they live, followed by SPA 2 (21.9%), SPA 8 (21.4%), SPA 3 (20.7%), SPA 4 (19.2%), SPA 7 (17.1%), SPA 1 (16.9%), and SPA 6 (16.4%)
- SD 3 had the highest percentage of respondents reporting unused or expired Rx medication where they live (22.6%), followed by SD 5 (22.5%), SD 2 (19.1%), SD 1 (18.9%) and SD 2 (17.4%).

Safe Disposal

• Over one-third (34.4%) of LAC residents aged 12 and older believed the best way to dispose of unused Rx medication was to drop them off at drop-off locations or take-back events.

However, many believed that flushing them down the toilet (23.9%), and throwing them in the trash (23.4%) were the best ways to dispose of them.

• Nearly four-in-ten (37.7%) youth ages 12-17 believed that thowing Rx medication in the trash was a good way to dispose of them, while almost a quarter reported that they did not know how to properly dispose of them (23.1%).

Attitudes Towards Sharing Rx Medications

- Of LAC residents 12+ years of age, 14.0% indicated that they would either "agree" or "strongly agree" that it is okay to share used or expired (left-over) Rx medication with family or friends who need them.
- Those who every misused prescription medication were more likely than those who had never misused to indicate that sharing used or expired medication was acceptable (23.8% vs. 12.5%).
- The following groups indicated the highest levels of agreement that it was okay to share unused or expired (left-over) Rx medication: those ages 12-17 (18.8%), those ages 18-25 (18.6%), and Asian individuals (18.3%).
- SPA 5 (20.3%) had the highest percent of respondents who reported approval of sharing unused or expired Rx medication with friends or family, followed by SPA 8 (17.5%), SPA 3 (17.0%), SPA 4 (14.8%), SPA 6 (13.0%), SPA 1 (12.6%), SPA 7 (11.8%), and SPA 2 (11.4%).
- SD 1 had the highest percentage of respondents (15.5%) who reported approval of sharing unused or expired Rx medication with friends or family, followed by SD 4 (14.8%), SD 5 (14.6%), SD 2 (12.7%), and SD 3 (12.3%).



Summary of Findings (Cont.)

| Category | Ν | % | Area | Ν | % |
|-----------------------|-------|-------|-------------------------------|------------------------------|--------------------|
| LAC | 8,123 | | LAC | 8,123 | |
| Sex | | | | | |
| Male | 3,171 | 39.0% | SPA 1 | 719 | 8.9% |
| Female | 4,952 | 61.0% | SPA 2 | 1,440 | 17.7% |
| Gender Identity | | | SPA 3 | | |
| Male | 3,041 | 37.9% | | 1,211 | 14.9% |
| Female | 4,762 | 59.4% | SPA 4 | 967 | 11.9% |
| Transgender Male | 51 | 0.6% | SPA 5 | 278 | 3.4% |
| Transgender Female | 53 | 0.7% | SPA 6 | 1,411 | 17.4% |
| Gender Non-Conforming | 115 | 1.4% | SPA 7 | 1,044 | 12.9% |
| Age | | | SPA 8 | 1,053 | 13.0% |
| 12-17 | 2,752 | 33.9% | 0170 | 1,000 | 10.070 |
| 18-25 | 1,133 | 14.0% | | | |
| 26-34 | 1,212 | 14.9% | SD 1 | 1,807 | 22.3% |
| 35-44 | 1,173 | 14.4% | SD 2 | 2,171 | 26.7% |
| 45-54 | 897 | 11.0% | SD 3 | 1,186 | 14.6% |
| 55+ | 956 | 11.8% | SD 4 | 1,483 | 18.3% |
| Race/Ethnicity | | | SD 5 | 1,476 | 18.2% |
| Latino | 5,354 | 65.9% | | 1,470 | 10.2 /0 |
| White | 678 | 8.4% | | | |
| Black | 1,052 | 13.0% | | | |
| Asian | 725 | 8.9% | | | |
| NHOPI | 46 | 0.6% | Notes: AI/AN includes "Ame | oricon Indian" and "Alaska | Nativo" |
| AI/AN | 39 | 0.5% | NHOPI includes "Native Ha | | |
| Other | 46 | 0.6% | "Other" sexual orientation in | | |
| Multi | 183 | 2.3% | who indicated "Prefer not to | | |
| Nativity | | | SPA and SD were based or | n zip code of residence, ca | alculated based on |
| US Born | 6,135 | 77.1% | the proportion of census blo | ock population distribution. | |
| Foreign Born | 1,819 | 22.9% | Percentages are based on | non-missing values and m | ay not sum to 100% |
| Sexual Orientation | | | due to rounding. | | |
| Heterosexual | 6,263 | 78.0% | | | |
| LGBQ | 1,125 | 14.0% | | | |
| Other | 648 | 8.0% | | | |

Demographics for Final Analysis Sample

Geographic Distribution for Final Analysis Sample



Appendix B: Prevalence of Rx Medication Misuse

| | Life | time Rx Misuse (%Yes) | Cu | rrent Rx Misuse (%Yes) | | Life | time Rx Misuse (%Yes) | Cu | rrent Rx Misuse (%Yes) |
|--------------------|------|--------------------------|------|---------------------------|---------|------|--------------------------|-----|---------------------------|
| Category | % | 95% C.I. | % | 95% C.I. | Area | % | 95% C.I. | % | 95% C.I. |
| LAC | 12.7 | (11.5 - 13.8) | 2.1 | (1.6 - 2.6) | LAC | 12.7 | (11.5 - 13.8) | 2.1 | (1.6 - 2.6) |
| Sex | | | | | | | | | |
| Male | 16.7 | (14.6 - 18.8) | 3.1 | (2.2 - 3.9) | SPA 1 | 11.0 | (7.1 - 14.9) | 2.9 | (1.2 - 4.7) |
| Female | 9.7 | (8.4 - 10.9) | 1.4 | (0.9 - 1.9) | SPA 2 | 13.1 | (10.3 - 16.0) | 1.3 | (0.4 - 2.1)* |
| Age | | | | | SPA 3 | 10.7 | (8.2 - 13.2) | 1.7 | (0.8 - 2.7) |
| 12-17 | 5.3 | (4.0 - 6.7) | 1.6 | (0.9 - 2.4) | SPA 4 | 13.0 | (9.4 - 16.7) | 2.5 | (0.8 - 4.2)* |
| 18-25 | 11.2 | (8.8 - 13.6) | 3.4 | (1.9 - 4.8) | SPA 5 | 10.4 | (4.7 - 16.0) | 2.6 | (0.8 - 4.5)* |
| 26-34 | 16.3 | (13.3 - 19.2) | 2.5 | (1.1 - 3.9) | SPA 6 | 14.3 | (11.5 - 17.0) | 3.3 | (1.9 - 4.7) |
| 35-44 | 13.1 | (10.4 - 15.9) | 1.8 | (0.6 - 2.9)* | SPA 7 | 15.4 | (11.8 - 19.1) | 1.8 | (0.5 - 3.1)* |
| 45-54 | 12.3 | (9.4 - 15.2) | 2.0 | (1.0 - 3.0) | SPA 8 | 8.7 | (6.4 - 11.1) | 1.6 | (0.7 - 2.6)* |
| 55+ | 15.2 | (11.6 - 18.9) | 1.4 | (0.7 - 2.1) | | | · · · · | | · · · · · |
| Race/Ethnicity | | | | | SD 1 | 10.9 | (8.6 - 13.2) | 1.9 | (1.0 - 2.9) |
| Latino | 12.2 | (10.8 - 13.6) | 2.2 | (1.6 - 2.8) | SD 2 | 13.2 | (11.1 - 15.4) | 3.0 | (1.9 - 4.0) |
| White | 18.9 | (14.6 - 23.2) | 2.4 | (1.2 - 3.6) | SD 3 | 13.3 | (10.3 - 16.3) | 1.6 | (0.7 - 2.4) |
| Black | 13.2 | (9.8 - 16.5) | 1.8 | (1.0 - 2.7) | SD 4 | 13.3 | (10.5 - 16.1) | 1.8 | (0.8 - 2.9) |
| Asian | 8.0 | (5.5 - 10.5) | 1.2 | (0.3 - 2.1)* | SD 5 | 12.3 | (9.6 - 15.0) | 2.0 | (1.0 - 3.0) |
| NHOPI | 27.6 | (3.4 - 51.9)* | 0.4 | (0.0 - 1.1)** | 000 | 12.0 | (0.0 10.0) | 2.0 | (1.0 0.0) |
| AI/AN | 33.7 | (14.1 - 53.4) | 15.6 | (0.0 - 33.4)** | | | | | |
| Other | 9.2 | (0.0 - 19.7)** | 5.7 | (0.0 - 15.3)** | | | | | |
| Multi | 14.6 | (8.2 - 21.0) | 1.6 | (0.1 - 3.0)* | | | | | |
| Nativity | | | | | | | | | |
| US Born | 13.9 | (12.4 - 15.3) | 2.5 | (1.8 - 3.1) | | | | | |
| Foreign Born | 9.9 | | 1.4 | , | | | | | |
| Sexual Orientation | | . , | | 、 , | | | | | |
| Heterosexual | 12.3 | (10.9 - 13.6) | 1.8 | (1.4 - 2.3) | | | | | |
| LGBQ | 17.9 | (14.2 - 21.6) | 4.7 | (2.4 - 6.9) | | | | | |
| Other | 9.7 | (6.2 - 13.2) | 1.8 | . , | | | | | |

Notes: "Current misuse" was defined as misusing Rx medication in the past 30 days. Data for Native Hawaiian and other Pacific Islanders (NHOPI), American Indian/Alaska Native (AI/AN) and "Other" are reported here but are

subsequently excluded for all other variables due to small sample size.

* The estimate is for planning or policy purposes (RSE is between 30% and 50%); Interpret with caution.

** The estimate is statistically unstable (RSE >50%); Interpret with caution.



Appendix C: Age of Initiation

| | Age o | of Initiation | tiation % Misused Before Age 18 | | | | Age of Initiation | | | used Before Age 18 |
|--------------------|-------|---------------|---------------------------------|----------------|---------------|--------------------|-------------------|--------------------------------------|--------------|--------------------------------|
| Category | Mean | 95% C.I. | % | 95% C.I. | | Area | Mean | 95% C.I. | % | 95% C.I. |
| LAC | 21 | (20 - 22) | 38.1 | (32.8 - 43.3) | | LAC | 21 | (20 - 22) | 38.1 | (32.8 - 43.3) |
| Sex | | | | | | | | | | |
| Male | 19 | (18 - 20) | 40.0 | (32.4 - 47.5) | | SPA 1 | 19 | (17 - 20) | 40.8 | (21.1 - 60.4) |
| Female | 22 | (20 - 24) | 35.7 | (28.5 - 42.9) | | SPA 2 | 22 | (20 - 24) | 29.6 | (17.8 - 41.5) |
| Age | | | | | | SPA 3 | 18 | (17 - 20) | 47.1 | (33.7 - 60.5) |
| 12-17 | 14 | (13 - 14) | n/a | (n/a - n/a) | | SPA 4 | 21 | (17 - 24) | 43.1 | (26.6 - 59.5) |
| 18-25 | 21 | (20 - 22)‡ | 61.8 | (49.8 - 73.9) | | SPA 5 [†] | 19 | (16 - 22) | 43.9 | (13.1 - 74.7)* |
| 26-34 | n/a | (n/a - n/a) | 32.6 | (22.9 - 42.3) | | SPA 6 | 21 | (19 - 23) | 42.9 | (31.1 - 54.8) |
| 35-44 | n/a | (n/a - n/a) | 43.5 | (30.8 - 56.3) | | SPA 7 | 22 | (19 - 25) | 28.5 | (16.9 - 40.1) |
| 45-54 | n/a | (n/a - n/a) | 20.0 | (8.4 - 31.6) | | SPA 8 | 20 | (18 - 23) | 49.1 | (32.2 - 66.1) |
| 55+ | n/a | (n/a - n/a) | 18.4 | (8.7 - 28.0) | | | | | | |
| Race/Ethnicity | | | | | | SD 1 | 18 | (16 - 20) | 50.9 | (38.5 - 63.4) |
| Latino | 20 | (19 - 22) | 39.9 | (33.4 - 46.4) | | SD 2 | 21 | (19 - 22) | 44.6 | (34.7 - 54.4) |
| White | 22 | (20 - 24) | 36.7 | (23.6 - 49.8) | | SD 3 | 23 | (20 - 25) | 27.7 | (15.3 - 40.1) |
| Black | 21 | (18 - 25) | 29.8 | (16.5 - 43.0) | | SD 4 | 22 | (19 - 25) | 27.4 | (17.3 - 37.5) |
| Asian | 22 | (19 - 24) | 28.3 | (13.1 - 43.4) | | SD 5 | 19 | (17 - 20) | 44.4 | (31.5 - 57.3) |
| Multi [†] | 20 | (16 - 23) | 43.6 | (16.2 - 71.0)* | | | | . , | | · · · · |
| Nativity | | | | | | | | | | |
| US Born | 19 | (18 - 20) | 42.7 | (36.6 - 48.8) | Notes: "Age o | of Initiation" and | "% Misuse | d Before Age 18 | " were asked | d only to those who had misuse |
| Foreign Born | 25 | (22 - 28) | 24.8 | (14.3 - 35.3) | | least once in th | | | | |
| Sexual Orientation | | | | | | | | sing the 18+ age ourposes (RSE is | | % and 50%); Interpret with cau |
| Heterosexual | 21 | (20 - 23) | 36.6 | (30.5 - 42.7) | | | | ample size < 30) | | |
| | | | | | | | | | | |

LGBQ

Other

18 (17 - 19)

20 (16 - 23)

38.8 (27.0 - 50.6)

51.4 (29.2 - 73.6)



Appendix D: Easy Access

How Easy Is It for You to Get Prescription Medications Without a Prescription? (%Very Easy/Somewhat Easy)

| Category | % Easy | 95% C.I. | Area | % Easy | 95% C.I. |
|--------------------|--------|---------------|----------|-----------|----------------------------|
| LAC | 47.9 | (42.7 - 53.0) | LAC | 47.9 | (42.7 - 53.0) |
| Sex | | | | | |
| Male | 52.8 | (45.6 - 60.1) | SPA 1 | 54.3 | (37.7 - 70.8) |
| Female | 41.7 | (34.6 - 48.8) | SPA 2 | 36.6 | (24.7 - 48.6) |
| Age | | | SPA 3 | 42.3 | (30.1 - 54.6) |
| 12-17 | 52.6 | (39.4 - 65.9) | SPA 4 | 41.5 | (25.8 - 57.2) |
| 18-25 | 51.6 | (39.8 - 63.3) | SPA 5 | 54.7 | (26.7 - 82.7) l |
| 26-34 | 42.1 | (32.2 - 52.0) | SPA 6 | 58.9 | (48.1 - 69.7) |
| 35-44 | 52.2 | (39.9 - 64.5) | SPA 7 | 50.4 | (37.6 - 63.2) |
| 45-54 | 55.1 | (42.0 - 68.1) | SPA 8 | 48.7 | (33.8 - 63.7) |
| 55+ | 41.1 | (27.9 - 54.3) | | | |
| Race/Ethnicity | | · · · · · | SD 1 | 44.0 | (32.1 - 56.0) |
| Latino | 49.5 | (43.1 - 55.8) | SD 2 | 56.2 | (47.0 - 65.3) |
| White | 33.2 | (21.7 - 44.7) | SD 3 | 34.4 | (22.4 - 46.4) |
| Black | 57.7 | (43.2 - 72.3) | SD 4 | 50.7 | (39.4 - 62.1) |
| Asian | 51.9 | (35.0 - 68.7) | SD 5 | 49.8 | (38.0 - 61.7) |
| Multi [†] | 30.4 | (9.8 - 51.1)* | | | |
| Nativity | 00.4 | (3.0 31.1) | | | |
| • | 54.0 | | | | |
| US Born | 51.8 | (46.0 - 57.6) | | | |
| Foreign Born | 35.2 | (24.1 - 46.2) | | | |
| Sexual Orientation | | | | | |
| Heterosexual | 49.0 | (43.0 - 55.0) | | | |
| LGBQ | 50.2 | (38.7 - 61.7) | | | |
| Other | 21.7 | (6.0 - 37.4)* | | | |

Notes: Only those who had ever misused prescription medication were asked this question. * The estimate is for planning and policy purposes (RSE is between 30% and 50%); Interpret with caution. # The estimate is statistically unstable (sample size < 30); Interpret with caution.



Appendix E: Type of Rx Medication Misused

What Type of Prescription Medication Have You Ever Misused?

| | Opioids | | Sedatives | | S | Stimulants | | on't Know | | Other |
|--------------------|---------|---------------|-----------|---------------|------|----------------|------|----------------|------|----------------|
| Category | % | 95% C.I. | % | 95% C.I. | % | 95% C.I. | % | 95% C.I. | % | 95% C.I. |
| LAC | 50.3 | (44.7 - 55.8) | 40.2 | (34.9 - 45.5) | 23.5 | (19.0 - 28.0) | 22.2 | (17.2 - 27.3) | 9.6 | (6.4 - 12.7) |
| Sex | | | | | | | | | | |
| Male | 57.6 | (50.0 - 65.2) | 38.3 | (31.1 - 45.5) | 19.9 | (14.1 - 25.7) | 20.0 | (13.4 - 26.6) | 8.4 | (4.4 - 12.4) |
| Female | 40.5 | (33.1 - 48.0) | 42.7 | (35.0 - 50.4) | 28.3 | (21.2 - 35.3) | 25.2 | (17.3 - 33.1) | 11.1 | (6.1 - 16.1) |
| Age | | | | | | | | | | |
| 12-17 | 45.0 | (31.0 - 59.1) | 35.0 | (21.7 - 48.3) | 20.2 | (9.8 - 30.6) | 32.0 | (19.3 - 44.7) | 7.6 | (2.3 - 12.9)* |
| 18-25 | 37.5 | (26.4 - 48.6) | 44.9 | (33.2 - 56.7) | 26.6 | (16.6 - 36.5) | 23.4 | (13.1 - 33.7) | 11.8 | (3.4 - 20.2)* |
| 26-34 | 44.5 | (34.3 - 54.6) | 46.8 | (36.5 - 57.2) | 35.1 | (25.1 - 45.0) | 22.6 | (13.4 - 31.9) | 10.7 | (3.7 - 17.8)* |
| 35-44 | 71.1 | (59.9 - 82.2) | 43.9 | (31.5 - 56.2) | 25.2 | (14.0 - 36.4) | 12.3 | (5.4 - 19.1) | 8.9 | (1.1 - 16.6)* |
| 45-54 | 70.9 | (58.8 - 83.0) | 30.7 | (18.6 - 42.7) | 15.6 | (4.2 - 26.9)* | 11.3 | (3.5 - 19.2)* | 10.1 | (2.9 - 17.2)* |
| 55+ | 32.0 | (18.3 - 45.6) | 31.9 | (18.6 - 45.3) | 9.9 | (2.7 - 17.1)* | 36.9 | (19.8 - 54.1) | 7.0 | (1.5 - 12.6)* |
| Race/Ethnicity | | | | | | | | | | |
| Latino | 46.1 | (39.3 - 53.0) | 35.4 | (29.1 - 41.7) | 21.5 | (16.0 - 27.0) | 24.9 | (18.2 - 31.5) | 11.4 | (7.1 - 15.6) |
| White | 62.6 | (49.7 - 75.5) | 60.2 | (47.1 - 73.4) | 33.1 | (20.6 - 45.5) | 13.0 | (3.9 - 22.1)* | 5.0 | (0.4 - 9.6)* |
| Black | 58.8 | (43.8 - 73.9) | 32.6 | (18.5 - 46.6) | 9.7 | (3.1 - 16.2)* | 19.4 | (7.5 - 31.2)* | 3.5 | (0.5 - 6.4)* |
| Asian | 52.3 | (35.0 - 69.6) | 54.3 | (37.0 - 71.7) | 42.8 | (26.0 - 59.6) | 21.8 | (6.7 - 36.9)* | 9.7 | (0.0 - 20.1)** |
| Multi [†] | 59.8 | (34.4 - 85.2) | 58.5 | (33.6 - 83.4) | 45.3 | (18.5 - 72.2)* | 10.7 | (0.0 - 28.6)** | 6.8 | (0.0 - 14.6)** |
| Nativity | | | | | | | | | | |
| US Born | 56.0 | (50.1 - 62.0) | 43.8 | (38.0 - 49.7) | 27.0 | (21.7 - 32.3) | 16.8 | (12.4 - 21.1) | 8.6 | (5.0 - 12.1) |
| Foreign Born | 31.9 | (20.2 - 43.6) | 31.4 | (19.5 - 43.4) | 9.6 | (2.6 - 16.7)* | 34.3 | (20.2 - 48.3) | 15.5 | (7.7 - 23.2) |
| Sexual Orientation | | | | | | | | | | |
| Heterosexual | 53.1 | (46.6 - 59.7) | 41.0 | (34.8 - 47.2) | 21.8 | (16.7 - 26.8) | 22.3 | (16.2 - 28.3) | 6.7 | (3.8 - 9.7) |
| LGBQ | 48.8 | (37.0 - 60.6) | 41.9 | (30.4 - 53.3) | 31.2 | (20.1 - 42.3) | 18.1 | (8.2 - 28.0) | 17.0 | (6.4 - 27.6)* |
| Other | 10.4 | (0.7 - 20.2)* | 21.9 | (3.6 - 40.3)* | 20.5 | (0.0 - 41.6)** | 35.8 | (15.6 - 56.1) | 22.4 | (5.2 - 39.5)* |

Notes: Only those who had ever misused prescription medication were asked this question.

Respondents selected all choices that applied.

Opioids include medications like OxyContin, Vicodin, and Demerol.

Sedatives include medications like Xanax, Valium, and Ativan.

Stimulants include medications like Adderall, Ritalin, and Dexedrine.

* The estimate is for planning or policy purposes (RSE is between 30% and 50%); Interpret with caution.

+ The estimate is statistically unstable (sample size < 30); Interpret with caution.



Appendix F: Source of Rx Medication Misused

Where Did/Do You Obtain Prescription Medication that You Have Misused?

| Category | Friends | | Doctors | | Home | | Dealer/Illegally | | Family Member | | Leftover Medications | |
|--------------------|---------|---------------|---------|---------------|------|----------------|------------------|----------------|---------------|---------------|----------------------|---------------|
| | % | 95% C.I. | % | 95% C.I. | % | 95% C.I. | % | 95% C.I. | % | 95% C.I. | % | 95% C.I. |
| LAC | 40.6 | (35.5 - 45.7) | 25.3 | (20.8 - 29.7) | 23.4 | (19.2 - 27.6) | 22.4 | (18.0 - 26.7) | 21.2 | (17.0 - 25.4) | 16.3 | (12.6 - 19.9) |
| Sex | | | | | | | | | | | | |
| Male | 39.3 | (32.2 - 46.4) | 24.2 | (18.0 - 30.3) | 22.3 | (16.4 - 28.2) | 26.0 | (19.7 - 32.4) | 19.4 | (13.6 - 25.2) | 11.5 | (6.9 - 16.0) |
| Female | 42.4 | (35.1 - 49.6) | 26.7 | (20.3 - 33.2) | 24.8 | (18.8 - 30.8) | 17.6 | (12.1 - 23.0) | 23.4 | (17.4 - 29.5) | 22.6 | (16.6 - 28.6) |
| Age | | | | | | | | | | | | |
| 12-17 | 14.4 | (4.9 - 23.9)* | 13.5 | (5.7 - 21.3) | 32.1 | (19.7 - 44.5) | 13.8 | (3.9 - 23.7)* | 15.8 | (6.8 - 24.7) | 22.2 | (9.8 - 34.6) |
| 18-25 | 31.0 | (20.3 - 41.6) | 19.0 | (9.6 - 28.4) | 27.2 | (16.4 - 38.0) | 25.7 | (15.0 - 36.4) | 16.5 | (7.8 - 25.2) | 16.6 | (9.0 - 24.3) |
| 26-34 | 56.5 | (46.3 - 66.8) | 22.3 | (13.7 - 30.9) | 19.2 | (11.5 - 26.9) | 15.3 | (9.2 - 21.4) | 18.5 | (10.4 - 26.7) | 17.3 | (10.1 - 24.5) |
| 35-44 | 37.9 | (26.4 - 49.3) | 31.7 | (20.5 - 42.9) | 22.3 | (12.5 - 32.0) | 32.0 | (20.3 - 43.7) | 30.2 | (19.0 - 41.3) | 21.5 | (11.6 - 31.3) |
| 45-54 | 42.4 | (29.1 - 55.6) | 23.8 | (13.4 - 34.1) | 29.8 | (17.2 - 42.4) | 27.2 | (13.9 - 40.4) | 33.5 | (21.1 - 45.9) | 14.6 | (4.4 - 24.8)* |
| 55+ | 36.7 | (23.4 - 50.1) | 33.0 | (20.5 - 45.5) | 18.8 | (9.3 - 28.3) | 17.5 | (8.2 - 26.7) | 9.6 | (2.0 - 17.2)* | 7.6 | (0.4 - 14.9)* |
| Race/Ethnicity | | | | | | | | | | | | |
| Latino | 37.2 | (31.1 - 43.3) | 21.5 | (16.5 - 26.6) | 23.6 | (18.4 - 28.8) | 22.0 | (16.6 - 27.4) | 19.3 | (14.4 - 24.3) | 13.6 | (9.6 - 17.7) |
| White | 57.3 | (44.4 - 70.3) | 42.3 | (29.2 - 55.5) | 23.9 | (12.8 - 35.0) | 22.9 | (12.1 - 33.7) | 32.6 | (20.4 - 44.8) | 27.6 | (16.0 - 39.3) |
| Black | 44.2 | (28.9 - 59.4) | 19.8 | (6.4 - 33.2)* | 19.5 | (8.3 - 30.7) | 21.1 | (8.6 - 33.7)* | 16.1 | (3.7 - 28.5)* | 13.9 | (1.8 - 26.0)* |
| Asian | 25.7 | (12.6 - 38.7) | 29.8 | (14.2 - 45.4) | 26.0 | (11.5 - 40.5) | 27.4 | (12.3 - 42.5) | 17.4 | (5.1 - 29.7)* | 19.1 | (5.7 - 32.4)* |
| Multi [†] | 55.4 | (29.3 - 81.4) | 44.2 | (19.2 - 69.1) | 24.5 | (0.0 - 51.6)** | 33.7 | (7.0 - 60.5)* | 22.8 | (4.4 - 41.2)* | 28.2 | (7.0 - 49.3)* |
| Nativity | | | | | | | | | | | | |
| US Born | 44.3 | (38.4 - 50.2) | 24.3 | (19.3 - 29.4) | 22.5 | (17.8 - 27.2) | 25.4 | (20.1 - 30.6) | 22.0 | (17.1 - 26.8) | 17.7 | (13.4 - 22.0) |
| Foreign Born | 28.0 | (17.9 - 38.0) | 26.5 | (17.3 - 35.7) | 27.9 | (17.6 - 38.2) | 11.5 | (4.7 - 18.3) | 18.4 | (9.5 - 27.3) | 12.4 | (4.9 - 19.9)* |
| Sexual Orientation | | | | | | | | | | | | , |
| Heterosexual | 42.6 | (36.6 - 48.6) | 26.8 | (21.5 - 32.1) | 21.8 | (17.1 - 26.6) | 24.0 | (18.8 - 29.1) | 20.8 | (16.0 - 25.7) | 16.4 | (12.0 - 20.8) |
| LGBQ | 39.6 | (28.4 - 50.8) | 18.9 | (9.3 - 28.5) | 24.0 | (14.5 - 33.5) | 16.9 | (8.8 - 25.1) | 23.7 | (14.3 - 33.0) | 17.8 | (9.6 - 26.0) |
| Other | 17.1 | (4.0 - 30.3)* | 21.4 | (6.3 - 36.5)* | 43.1 | (21.8 - 64.4) | 14.7 | (0.0 - 34.3)** | 21.2 | (1.0 - 41.5)* | 12.0 | (1.8 - 22.1)* |

Notes: Only those who have misused prescription medication were asked this question.

Respondents selected all choices that applied.

* The estimate is for planning or policy purposes (RSE is between 30% and 50%);

** The estimate is statistically unstable (RSE >50%); Interpret with caution.

+ The estimate is statistically unstable (sample size < 30); Interpret with caution.



Appendix F: Source of Rx Medication Misused (Cont.)

| | - | oworkers/ hoolmates | Stole from Family/Friends | | | Internet | Ph | armacists | | Other | So | cial Media |
|--------------------|------|------------------------|------------------------------|----------------|------|----------------|------|----------------|------|----------------|------|----------------|
| Category | % | 95% C.I. | | 95% C.I. | % | 95% C.I. |
| LAC | 11.5 | (7.9 - 15.1) | 10.6 | (7.5 - 13.7) | 7.2 | (4.4 - 9.9) | 6.1 | (3.9 - 8.2) | 5.8 | (3.5 - 8.2) | 5.0 | (3.0 - 7.0) |
| Sex | | | | | | | | | | | | |
| Male | 13.6 | (8.3 - 18.9) | 10.0 | (5.8 - 14.2) | 9.4 | (5.2 - 13.6) | 6.4 | (3.4 - 9.4) | 6.2 | (2.9 - 9.5) | 4.3 | (2.0 - 6.6) |
| Female | 8.7 | (4.3 - 13.1) | 11.4 | (6.8 - 16.1) | 4.2 | (1.1 - 7.3)* | 5.6 | (2.5 - 8.8) | 5.4 | (2.3 - 8.6) | 5.9 | (2.5 - 9.4) |
| Age | | | | | | | | | | | | |
| 12-17 | 14.2 | (3.9 - 24.6)* | 25.2 | (12.6 - 37.8) | 7.3 | (0.7 - 13.8)* | 9.4 | (3.8 - 15.0)* | 9.0 | (2.7 - 15.2)* | 15.0 | (5.2 - 24.8)* |
| 18-25 | 5.6 | (1.0 - 10.1)* | 6.5 | (1.7 - 11.2)* | 13.4 | (5.3 - 21.6)* | 6.6 | (0.0 - 13.2)** | 9.9 | (3.2 - 16.6)* | 7.8 | (2.5 - 13.2)* |
| 26-34 | 12.1 | (4.2 - 19.9)* | 7.8 | (3.1 - 12.5)* | 6.9 | (0.9 - 12.8)* | 7.9 | (3.3 - 12.5) | 2.7 | (0.0 - 5.4)** | 3.5 | (0.0 - 7.5)** |
| 35-44 | 18.5 | (8.6 - 28.3) | 12.5 | (4.4 - 20.7)* | 9.3 | (1.9 - 16.8)* | 6.8 | (1.2 - 12.4)* | 4.6 | (0.0 - 11.2)** | 4.4 | (0.0 - 9.4)** |
| 45-54 | 13.7 | (3.2 - 24.2)* | 15.0 | (5.9 - 24.2)* | 0.8 | (0.0 - 2.2)** | 3.9 | (0.1 - 7.8)* | 8.3 | (1.8 - 14.7)* | 2.4 | (0.0 - 5.8)** |
| 55+ | 4.7 | (0.0 - 10.2)** | 7.1 | (0.0 - 15.5)** | 4.9 | (0.0 - 10.5)** | 2.7 | (0.0 - 6.6)** | 5.2 | (0.0 - 10.5)** | 3.9 | (0.0 - 8.1)** |
| Race/Ethnicity | | | | | | | | | | | | |
| Latino | 11.6 | (7.1 - 16.1) | 10.5 | (6.7 - 14.3) | 7.5 | (4.1 - 10.8) | 5.5 | (2.9 - 8.1) | 6.4 | (3.4 - 9.4) | 5.7 | (3.0 - 8.3) |
| White | 17.4 | (7.6 - 27.2) | 14.0 | (5.2 - 22.7)* | 4.8 | (0.0 - 10.8)** | 7.2 | (0.6 - 13.7)* | 1.6 | (0.0 - 3.6)** | 1.2 | (0.0 - 2.6)** |
| Black | 2.0 | (0.0 - 4.6)** | 7.6 | (1.0 - 14.2)* | 6.4 | (0.0 - 15.4)** | 3.0 | (0.4 - 5.6)* | 5.7 | (0.3 - 11.1)* | 7.3 | (1.4 - 13.3)* |
| Asian | 7.5 | (0.0 - 16.0)** | 6.2 | (0.6 - 11.8)* | 12.1 | (0.0 - 25.6)** | 12.1 | (2.1 - 22.1)* | 13.5 | (0.0 - 27.1)** | 3.9 | (0.0 - 10.4)** |
| Multi [†] | 7.6 | (0.0 - 18.1)** | 7.8 | (0.0 - 18.6)** | 10.6 | (0.0 - 23.4)** | 50.4 | (24.7 - 76.1) | 1.0 | (0.0 - 2.9)** | 3.8 | (0.0 - 11.1)** |
| Nativity | | | | | | | | | | | | |
| US Born | 12.9 | (8.5 - 17.3) | 11.6 | (8.1 - 15.2) | 8.0 | (4.6 - 11.4) | 5.7 | (3.3 - 8.2) | 5.1 | (2.6 - 7.7) | 5.1 | (2.8 - 7.4) |
| Foreign Born | 6.9 | (1.8 - 12.0)* | 7.8 | (0.5 - 15.1)* | 3.7 | (0.5 - 6.8)* | 7.8 | (2.7 - 12.9)* | 8.6 | (2.8 - 14.5)* | 5.0 | (0.6 - 9.4)* |
| Sexual Orientation | | | | | | | | | | | | |
| Heterosexual | 11.1 | (7.1 - 15.2) | 10.5 | (6.8 - 14.2) | 7.2 | (4.0 - 10.3) | 5.9 | (3.4 - 8.4) | 5.5 | (2.7 - 8.2) | 4.1 | (2.1 - 6.1) |
| LGBQ | 16.6 | (6.2 - 27.0)* | 14.8 | (7.6 - 22.1) | 9.0 | (1.4 - 16.6)* | 7.2 | (2.2 - 12.2)* | 6.1 | (1.6 - 10.6)* | 8.2 | (1.6 - 14.7)* |
| Other | 3.9 | (0.0 - 10.0)** | 2.5 | (0.0 - 6.2)** | 1.9 | (0.0 - 4.9)** | 5.9 | (0.0 - 13.4)** | 11.0 | (0.6 - 21.4)* | 7.2 | (0.0 - 18.1)** |

Where Did/Do You Obtain Prescription Medication that You Have Misused?

Notes: Only those who had ever misused prescription medication were asked this question.

Respondents selected all choices that applied.

"Other" responses included "Prison", "Streets", "Mexico", "Prefer not to state", etc.

Adult surveys included the option of "coworkers", while youth surveys included the option "schoolmates".

* The estimate is for planning and policy purposes (RSE is between 30% and 50%); Interpret with caution.

** The estimate is statistically unstable (RSE >50%); Interpret with caution.



Appendix G: Rx Misuse Among Close Friends

Do Any of Your Close Friends Misuse Prescription Medication?

(%Yes)

| | | Overall | | PWMRx | N | on-PWMRx | | (| Overall | I | PWMRx | No | on-PWMRx |
|--------------------|------|---------------|------|------------------------------|------|---------------|-------|------|--------------|------|-----------------------------|-----|---------------|
| Category | % | 95% C.I. | % | 95% C.I. | % | 95% C.I. | Area | % | 95% C.I. | % | 95% C.I. | % | 95% C.I. |
| LAC | 10.7 | (9.6 - 11.7) | 34.9 | (30.3 - 39.5) | 7.2 | (6.2 - 8.1) | LAC | 10.7 | (9.6 - 11.7) | 34.9 | (30.3 - 39.5) | 7.2 | (6.2 - 8.1) |
| Sex | | | | | | | | | | | | | |
| Male | 13.2 | (11.3 - 15.2) | 34.5 | (28.1 - 40.8) | 8.9 | (7.1 - 10.8) | SPA 1 | 10.6 | (7.0 - 14.2) | 39.1 | (22.1 - 56.0) | 7.1 | (3.6 - 10.6) |
| Female | 8.7 | (7.6 - 9.9) | 35.5 | (28.9 - 42.1) | 5.9 | (4.9 - 6.9) | SPA 2 | 10.3 | (7.7 - 13.0) | 30.3 | (19.7 - 40.8) | 7.3 | (4.8 - 9.7) |
| Age | | | | | | | SPA 3 | 11.5 | (8.7 - 14.3) | 41.8 | (30.1 - 53.5) | 7.9 | (5.2 - 10.5) |
| 12-17 | 7.3 | (5.3 - 9.3) | 42.2 | (29.3 - 55.2) | 5.4 | (3.4 - 7.3) | SPA 4 | 12.9 | (9.4 - 16.4) | 34.7 | (20.9 - 48.4) | 9.5 | (6.1 - 12.8) |
| 18-25 | 12.6 | (9.8 - 15.4) | 35.9 | (25.5 - 46.3) | 9.6 | (6.7 - 12.4) | SPA 5 | 16.9 | (9.4 - 24.5) | 78.4 | (56.2 - 100.0) l | 9.8 | (3.1 - 16.5)* |
| 26-34 | 14.0 | (11.1 - 16.8) | 39.6 | (30.1 - 49.1) | 9.0 | (6.3 - 11.6) | SPA 6 | 10.8 | (8.6 - 13.0) | 39.3 | (29.1 - 49.4) | 6.2 | (4.4 - 7.9) |
| 35-44 | 11.8 | (9.2 - 14.5) | 39.1 | (27.9 - 50.3) | 7.8 | (5.4 - 10.1) | SPA 7 | 9.4 | (6.6 - 12.1) | 28.1 | (17.3 - 38.9) | 6.1 | (3.5 - 8.6) |
| 45-54 | 8.9 | (6.6 - 11.2) | 35.0 | (23.2 - 46.9) | 5.4 | (3.5 - 7.3) | SPA 8 | 8.8 | (6.3 - 11.3) | 29.9 | (17.6 - 42.2) | 6.8 | (4.4 - 9.2) |
| 55+ | 8.4 | (6.0 - 10.7) | 23.5 | (14.5 - 32.6) | 5.5 | (3.3 - 7.7) | | | | | | | |
| Race/Ethnicity | | | | | | | SD 1 | 11.4 | (8.9 - 13.8) | 41.4 | (30.3 - 52.5) | 7.6 | (5.3 - 9.9) |
| Latino | 10.0 | (8.8 - 11.3) | 31.4 | (26.0 - 36.8) | 7.0 | (5.9 - 8.2) | SD 2 | 11.0 | (9.2 - 12.8) | 38.1 | (29.7 - 46.4) | 7.0 | (5.4 - 8.5) |
| White | 13.7 | (10.2 - 17.1) | 38.7 | (26.8 - 50.5) | 7.9 | (4.9 - 11.0) | SD 3 | 11.9 | (9.0 - 14.7) | 33.5 | (22.2 - 44.8) | 8.5 | (5.7 - 11.2) |
| Black | 15.9 | (12.4 - 19.5) | 53.4 | (39.9 - 66.9) | 10.3 | (7.5 - 13.0) | SD 4 | 8.3 | (6.1 - 10.5) | 24.9 | (16.0 - 33.7) | 5.8 | (3.7 - 7.9) |
| Asian | 7.7 | (5.1 - 10.2) | 47.4 | (31.8 - 63.0) | 4.0 | (2.0 - 6.1) | SD 5 | 11.8 | (9.2 - 14.4) | 41.7 | (30.1 - 53.2) | 7.6 | (5.2 - 10.0) |
| Multi | 11.4 | (6.2 - 16.7) | 36.5 | (15.0 - 58.1) l * | 7.1 | (2.4 - 11.9)* | | | | | | | |
| Nativity | | | | | | | | | | | | | |
| US Born | 12.6 | (11.2 - 13.9) | 39.6 | (34.2 - 45.1) | 8.2 | (6.9 - 9.5) | | | | | | | |
| Foreign Born | 7.0 | | 23.8 | (16.3 - 31.4) | 5.2 | (3.6 - 6.8) | | | | | | | |
| Sexual Orientation | | . , | | . , | | | | | | | | | |
| Heterosexual | 10.4 | (9.2 - 11.6) | 35.4 | (30.1 - 40.7) | 6.9 | (5.8 - 8.0) | | | | | | | |
| LGBQ | 14.6 | (11.2 - 17.9) | 36.7 | (26.0 - 47.4) | 9.8 | (6.5 - 13.0) | | | | | | | |
| Other | | (4.5 - 12.4) | 28.2 | · , | 6.5 | (2.7 - 10.3) | | | | | | | |

Notes: PWMRx included those who had ever misused Rx medication.

Non-PWMRx included those who had never misused Rx medication.

* The estimate is for planning or policy purposes (RSE is between 30% and 50%); Interpret with caution.



Appendix H: Rx Misuse Among Family Members

Do Any of Your Family Members Misuse Prescription Medication?

(%Yes)

| | (| Overall | | PWMRx | No | on-PWMRx | | (| Overall | | PWMRx | No | on-PWMRx |
|--------------------|------|---------------|------|-----------------------------|------|--------------|-------|------|---------------|------|------------------------------|-----|---------------|
| Category | % | 95% C.I. | % | 95% C.I. | % | 95% C.I. | Area | % | 95% C.I. | % | 95% C.I. | % | 95% C.I. |
| LAC | 10.0 | (8.9 - 11.0) | 31.6 | (26.8 - 36.4) | 6.9 | (5.9 - 7.8) | LAC | 10.0 | (8.9 - 11.0) | 31.6 | (26.8 - 36.4) | 6.9 | (5.9 - 7.8) |
| Sex | | | | | | | | | | | | | |
| Male | 10.8 | (9.0 - 12.6) | 29.9 | (23.4 - 36.5) | 6.9 | (5.3 - 8.6) | SPA 1 | 12.3 | (8.6 - 15.9) | 35.5 | (19.4 - 51.5) | 9.4 | (5.8 - 13.0) |
| Female | 9.4 | (8.1 - 10.6) | 33.7 | (26.7 - 40.7) | 6.8 | (5.7 - 7.9) | SPA 2 | 8.7 | (6.6 - 10.8) | 28.2 | · · · · | 5.7 | (3.9 - 7.5) |
| Age | | | | | | | SPA 3 | 9.8 | (7.1 - 12.4) | 30.3 | (18.7 - 41.8) | 7.4 | (4.8 - 9.9) |
| 12-17 | 6.2 | (4.4 - 7.9) | 39.7 | (27.0 - 52.4) | 4.3 | (2.6 - 6.0) | SPA 4 | 8.5 | (5.5 - 11.6) | 20.9 | (9.4 - 32.5) | 6.4 | (3.4 - 9.4) |
| 18-25 | 10.5 | (7.9 - 13.2) | 34.8 | (23.6 - 46.0) | 7.4 | (5.0 - 9.9) | SPA 5 | 11.0 | (4.6 - 17.3) | 41.0 | (11.9 - 70.0) l * | 7.5 | (1.9 - 13.1)* |
| 26-34 | 13.8 | (11.1 - 16.6) | 36.8 | (27.2 - 46.4) | 9.4 | (6.9 - 12.0) | SPA 6 | 10.1 | (7.9 - 12.2) | 35.6 | (25.7 - 45.5) | 5.9 | (4.2 - 7.7) |
| 35-44 | 11.1 | (8.5 - 13.6) | 30.2 | (19.9 - 40.6) | 8.2 | (5.8 - 10.6) | SPA 7 | 11.6 | (8.2 - 15.0) | 33.0 | (19.6 - 46.5) | 7.9 | (5.1 - 10.6) |
| 45-54 | 8.5 | (6.2 - 10.8) | 28.8 | (18.2 - 39.4) | 5.8 | (3.7 - 8.0) | SPA 8 | 9.4 | (6.7 - 12.0) | 35.9 | (22.0 - 49.7) | 6.8 | (4.4 - 9.2) |
| 55+ | 8.4 | (5.5 - 11.2) | 25.0 | (11.9 - 38.1) | 5.3 | (3.2 - 7.3) | | | | | | | |
| Race/Ethnicity | | | | | | | SD 1 | 9.5 | (7.2 - 11.9) | 26.6 | (16.7 - 36.5) | 7.4 | (5.1 - 9.7) |
| Latino | 9.1 | (7.9 - 10.4) | 29.2 | (23.4 - 35.1) | 6.4 | (5.3 - 7.5) | SD 2 | 9.9 | (8.2 - 11.6) | 34.8 | (26.4 - 43.2) | 6.2 | (4.9 - 7.6) |
| White | 13.6 | (10.0 - 17.3) | 32.7 | (21.1 - 44.2) | 9.2 | (5.9 - 12.6) | SD 3 | 8.3 | (6.1 - 10.5) | 23.1 | (13.4 - 32.9) | 6.0 | (4.0 - 8.0) |
| Black | 18.6 | (14.9 - 22.2) | 58.8 | (45.6 - 72.0) | 12.6 | (9.6 - 15.6) | SD 4 | 10.1 | (7.4 - 12.8) | 33.3 | (21.4 - 45.2) | 6.6 | (4.4 - 8.8) |
| Asian | 4.2 | (2.5 - 5.9) | 19.1 | (6.9 - 31.4)* | 2.7 | (1.3 - 4.1) | SD 5 | 13.1 | (10.3 - 15.8) | 41.3 | (29.6 - 52.9) | 9.1 | (6.6 - 11.7) |
| Multi | 11.1 | (5.3 - 16.9) | 10.1 | (.0 - 23.8) l ** | 11.3 | (4.8 - 17.7) | | | | | | | |
| Nativity | | | | | | | | | | | | | |
| US Born | 11.8 | (10.4 - 13.1) | 32.5 | (27.3 - 37.7) | 8.4 | (7.2 - 9.7) | | | | | | | |
| Foreign Born | 6.5 | (4.9 - 8.2) | 28.1 | (18.0 - 38.2) | 4.1 | (2.8 - 5.4) | | | | | | | |
| Sexual Orientation | | | | | | · | | | | | | | |
| Heterosexual | 9.4 | (8.2 - 10.5) | 32.5 | (26.8 - 38.1) | 6.1 | (5.2 - 7.1) | | | | | | | |
| LGBQ | 14.9 | (11.2 - 18.6) | 29.3 | (19.2 - 39.5) | 11.9 | (8.0 - 15.8) | | | | | | | |
| Other | 10.4 | (6.1 - 14.6) | 30.4 | (12.5 - 48.3)* | 8.2 | (4.0 - 12.5) | | | | | | | |

Notes: PWMRx included those who had ever misused Rx medication.

Non-PWMRx included those who had never misused Rx medication.

* The estimate is for planning or policy purposes (RSE is between 30% and 50%); Interpret with caution.

** The estimate is statistically unstable (RSE >50%); Interpret with caution.



Appendix I: Perceived Easy Access

How Easy Would It Be for Someone to Get Prescription Pain Relievers on the Street Around Your Neighborhood? (% Very/Somewhat Easy)

| | (| Overall | PWMRx | | No | n-PWMRx | | (| Overall | I | PWMRx | No | on-PWMRx |
|--------------------|------|---------------|-------|----------------------------|------|---------------|-------|------|---------------|------|-----------------------------|------|---------------|
| Category | % | 95% C.I. | % | 95% C.I. | % | 95% C.I. | Area | % | 95% C.I. | % | 95% C.I. | % | 95% C.I. |
| LAC | 57.8 | (56.0 - 59.5) | 63.9 | (59.1 - 68.7) | 56.7 | (54.8 - 58.6) | LAC | 57.8 | (56.0 - 59.5) | 63.9 | (59.1 - 68.7) | 56.7 | (54.8 - 58.6) |
| Sex | | | | | | | | | | | | | |
| Male | 52.8 | (49.9 - 55.7) | 58.9 | (52.1 - 65.8) | 51.3 | (48.1 - 54.5) | SPA 1 | 56.1 | (50.5 - 61.8) | 73.7 | (58.9 - 88.4) | 54.0 | (47.9 - 60.0) |
| Female | 61.5 | (59.4 - 63.6) | 70.3 | (63.9 - 76.8) | 60.4 | (58.2 - 62.7) | SPA 2 | 52.0 | (48.0 - 56.0) | 58.8 | (47.4 - 70.2) | 50.9 | (46.7 - 55.2) |
| Age | | | | | | | SPA 3 | 57.8 | (53.2 - 62.3) | 55.4 | (43.3 - 67.5) | 58.2 | (53.3 - 63.0) |
| 12-17 | 50.5 | (47.3 - 53.7) | 76.8 | (66.1 - 87.5) | 49.0 | (45.6 - 52.3) | SPA 4 | 63.9 | (58.6 - 69.1) | 61.2 | (46.8 - 75.7) | 63.6 | (57.9 - 69.2) |
| 18-25 | 57.7 | (53.6 - 61.9) | 60.2 | (49.3 - 71.2) | 57.5 | (53.0 - 62.0) | SPA 5 | 52.2 | (42.0 - 62.3) | 76.6 | (53.2 - 100.0) l | 49.3 | (38.5 - 60.1) |
| 26-34 | 59.0 | (55.1 - 63.0) | 62.2 | (52.7 - 71.7) | 58.4 | (54.0 - 62.7) | SPA 6 | 61.2 | (57.3 - 65.0) | 71.4 | (62.0 - 80.8) | 59.5 | (55.3 - 63.6) |
| 35-44 | 58.5 | (54.3 - 62.6) | 59.8 | (48.5 - 71.0) | 57.9 | (53.4 - 62.3) | SPA 7 | 60.7 | (56.1 - 65.4) | 63.3 | (51.1 - 75.6) | 59.8 | (54.7 - 64.8) |
| 45-54 | 60.3 | (55.5 - 65.1) | 72.4 | (60.3 - 84.6) | 58.5 | (53.4 - 63.7) | SPA 8 | 53.2 | (48.6 - 57.8) | 64.3 | (50.8 - 77.8) | 52.0 | (47.0 - 56.9) |
| 55+ | 58.7 | (54.2 - 63.2) | 62.5 | (50.4 - 74.6) | 57.5 | (52.6 - 62.4) | | | | | | | |
| Race/Ethnicity | | | | | | | SD 1 | 61.5 | (57.6 - 65.5) | 61.6 | (50.9 - 72.3) | 61.4 | (57.2 - 65.6) |
| Latino | 59.2 | (57.1 - 61.3) | 63.8 | (57.9 - 69.7) | 58.3 | (56.1 - 60.5) | SD 2 | 59.2 | (56.0 - 62.3) | 70.5 | (62.6 - 78.3) | 57.3 | (53.9 - 60.7) |
| White | 51.2 | (45.7 - 56.6) | 59.9 | (47.7 - 72.1) | 49.1 | (43.1 - 55.2) | SD 3 | 53.5 | (49.3 - 57.6) | 60.6 | (48.5 - 72.7) | 52.3 | (47.9 - 56.8) |
| Black | 62.4 | (57.9 - 67.0) | 76.2 | (64.2 - 88.2) | 60.5 | (55.6 - 65.3) | SD 4 | 58.2 | (54.3 - 62.1) | 61.4 | (50.2 - 72.6) | 57.3 | (53.1 - 61.5) |
| Asian | 45.8 | (40.2 - 51.5) | 55.1 | (39.3 - 70.8) | 45.0 | (39.1 - 51.0) | SD 5 | 53.2 | (49.1 - 57.2) | 62.8 | (51.5 - 74.2) | 51.8 | (47.5 - 56.1) |
| Multi | 55.2 | (46.1 - 64.4) | 70.9 | (51.9 - 90.0) l | 52.6 | (42.6 - 62.6) | | | | | | | |
| Nativity | | | | | | | | | | | | | |
| US Born | 56.7 | (54.7 - 58.8) | 63.9 | (58.5 - 69.2) | 55.6 | (53.4 - 57.8) | | | | | | | |
| Foreign Born | 59.8 | (56.5 - 63.1) | 61.7 | (50.9 - 72.4) | 59.1 | (55.6 - 62.6) | | | | | | | |
| Sexual Orientation | | | | | | | | | | | | | |
| Heterosexual | 57.7 | (55.7 - 59.6) | 65.2 | (59.8 - 70.7) | 56.5 | (54.4 - 58.6) | | | | | | | |
| LGBQ | 58.3 | (53.5 - 63.0) | 61.1 | (49.6 - 72.7) | 57.3 | (52.1 - 62.6) | | | | | | | |
| Other | 58.0 | (51.9 - 64.1) | 56.6 | (36.5 - 76.8) | 57.9 | (51.5 - 64.3) | | | | | | | |

Notes: PWMRx included those who had ever misused Rx medication.

Non-PWMRx included those who had never misused Rx medication.



Appendix J: Perceived Risk of Youth Harm

How Much Do You Think Youth Risk Harming Themselves If They Misuse Prescription Medications Regularly? (% Great Risk)

| | | Overall | I | PWMRx | No | on-PWMRx | | (| Overall | Р | WMRx | No | n-PWMRx |
|--------------------|------|---------------|------|----------------------------|------|---------------|-------|------|---------------|------|---------------|------|---------------|
| Category | % | 95% C.I. | % | 95% C.I. | % | 95% C.I. | Area | % | 95% C.I. | % | 95% C.I. | % | 95% C.I. |
| LAC | 69.0 | (67.3 - 70.6) | 58.7 | (53.7 - 63.7) | 70.4 | (68.7 - 72.1) | LAC | 69.0 | (67.3 - 70.6) | 58.7 | (53.7 - 63.7) | 70.4 | (68.7 - 72.1) |
| Sex | | | | | | | | | | | | | |
| Male | 64.2 | (61.5 - 67.0) | 55.6 | (48.6 - 62.7) | 65.9 | (62.9 - 68.9) | SPA 1 | 67.9 | (62.5 - 73.2) | 46.1 | (26.7 - 65.4) | 70.6 | (65.1 - 76.1) |
| Female | 72.5 | (70.5 - 74.4) | 62.6 | (55.6 - 69.6) | 73.5 | (71.5 - 75.5) | SPA 2 | 70.0 | (66.3 - 73.6) | 65.1 | (53.9 - 76.3) | 70.7 | (66.8 - 74.5) |
| Age | | | | | | | SPA 3 | 72.3 | (68.2 - 76.4) | 65.5 | (54.4 - 76.7) | 73.2 | (68.9 - 77.6) |
| 12-17 | 53.6 | (50.4 - 56.8) | 28.1 | (17.6 - 38.6) | 55.1 | (51.8 - 58.4) | SPA 4 | 62.9 | (57.5 - 68.3) | 50.7 | (36.0 - 65.4) | 65.3 | (59.5 - 71.1) |
| 18-25 | 59.6 | (55.4 - 63.8) | 51.0 | (39.9 - 62.2) | 60.7 | (56.1 - 65.3) | SPA 5 | 73.0 | (64.1 - 82.0) | 82.1 | (66.1 - 98.0) | 72.0 | (62.3 - 81.8) |
| 26-34 | 70.6 | (66.8 - 74.3) | 58.6 | (48.8 - 68.4) | 72.8 | (68.7 - 76.8) | SPA 6 | 68.9 | (65.3 - 72.5) | 59.5 | (49.2 - 69.9) | 70.2 | (66.4 - 74.1) |
| 35-44 | 75.3 | (71.7 - 78.9) | 66.0 | (55.2 - 76.8) | 76.5 | (72.6 - 80.3) | SPA 7 | 64.9 | (60.2 - 69.6) | 49.7 | (36.6 - 62.8) | 67.2 | (62.3 - 72.1) |
| 45-54 | 77.7 | (73.7 - 81.7) | 69.2 | (57.6 - 80.9) | 78.7 | (74.4 - 83.0) | SPA 8 | 74.5 | (70.4 - 78.5) | 68.3 | (56.3 - 80.3) | 75.0 | (70.7 - 79.3) |
| 55+ | 71.8 | (67.3 - 76.2) | 57.2 | (43.8 - 70.6) | 74.8 | (70.3 - 79.4) | | | | | | | |
| Race/Ethnicity | | | | | | | SD 1 | 67.5 | (63.7 - 71.3) | 62.1 | (51.8 - 72.5) | 68.3 | (64.2 - 72.4) |
| Latino | 68.1 | (66.2 - 70.1) | 58.4 | (52.2 - 64.6) | 69.5 | (67.4 - 71.5) | SD 2 | 68.9 | (65.9 - 71.8) | 57.7 | (48.9 - 66.5) | 70.7 | (67.6 - 73.8) |
| White | 70.6 | (65.7 - 75.6) | 62.2 | (50.2 - 74.2) | 72.6 | (67.2 - 78.0) | SD 3 | 69.4 | (65.5 - 73.3) | 64.3 | (52.3 - 76.2) | 70.1 | (66.0 - 74.2) |
| Black | 71.2 | (66.9 - 75.4) | 62.3 | (48.7 - 75.9) | 72.4 | (67.9 - 76.8) | SD 4 | 68.8 | (65.0 - 72.6) | 53.3 | (41.5 - 65.2) | 70.7 | (66.8 - 74.6) |
| Asian | 73.5 | (68.7 - 78.2) | 44.0 | (28.4 - 59.5) | 76.0 | (71.1 - 80.9) | SD 5 | 71.6 | (68.0 - 75.2) | 58.5 | (47.0 - 70.0) | 73.4 | (69.7 - 77.2) |
| Multi | 64.0 | (55.2 - 72.9) | 70.4 | (48.9 - 91.9) l | 62.9 | (53.3 - 72.6) | | | | | | | |
| Nativity | | | | | | | | | | | | | |
| US Born | 67.2 | (65.2 - 69.1) | 59.3 | (53.8 - 64.8) | 68.4 | (66.3 - 70.4) | | | | | | | |
| Foreign Born | 72.8 | (69.7 - 75.9) | 61.4 | (50.7 - 72.0) | 74.2 | (70.9 - 77.4) | | | | | | | |
| Sexual Orientation | | | | | | | | | | | | | |
| Heterosexual | 70.3 | (68.4 - 72.1) | 58.4 | (52.5 - 64.2) | 71.8 | (69.9 - 73.7) | | | | | | | |
| LGBQ | 62.1 | (57.4 - 66.9) | 60.2 | (49.1 - 71.2) | 62.8 | (57.6 - 68.0) | | | | | | | |
| Other | 63.9 | (57.8 - 69.9) | 54.8 | (35.7 - 73.9) | 65.2 | (58.8 - 71.6) | | | | | | | |

Notes: Regular misuse was defined as misusing Rx medication at least once or twice a week. PWMRx included those who had ever misused Rx medication.

Non-PWMRx included those who had never misused Rx medication.



Appendix K: Perceived Risk of Adult Harm

How Much Do You Think Adults Risk Harming Themselves If They Misuse Prescription Medications Regularly? (% Great Risk)

| | C | Overall | Ī | PWMRx | No | n-PWMRx | | 0 | verall | | PWMRx | No | on-PWMRx |
|--------------------|------|---------------|------|----------------------------|------|---------------|-------|------|---------------|------|----------------------------|------|---------------|
| Category | % | 95% C.I. | % | 95% C.I. | % | 95% C.I. | Area | % | 95% C.I. | % | 95% C.I. | % | 95% C.I. |
| LAC | 68.3 | (66.5 - 70.2) | 57.0 | (51.7 - 62.2) | 70.2 | (68.2 - 72.1) | LAC | 68.3 | (66.5 - 70.2) | 57.0 | (51.7 - 62.2) | 70.2 | (68.2 - 72.1) |
| Sex | | | | | | | | | | | | | |
| Male | 65.1 | (61.9 - 68.2) | 53.8 | (46.5 - 61.1) | 67.7 | (64.2 - 71.2) | SPA 1 | 71.9 | (65.9 - 77.9) | 64.2 | (44.2 - 84.1) | 72.8 | (66.5 - 79.1) |
| Female | 70.6 | (68.4 - 72.8) | 61.0 | (53.5 - 68.5) | 71.7 | (69.4 - 74.1) | SPA 2 | 65.8 | (61.5 - 70.1) | 59.8 | (48.2 - 71.5) | 67.0 | (62.4 - 71.6) |
| Age | | | | | | | SPA 3 | 71.0 | (66.2 - 75.8) | 55.6 | (42.5 - 68.7) | 72.8 | (67.7 - 78.0) |
| 12-17 | n/a | (n/a - n/a) | n/a | (n/a - n/a) | n/a | (n/a - n/a) | SPA 4 | 67.8 | (62.0 - 73.6) | 55.6 | (40.6 - 70.6) | 70.0 | (63.7 - 76.3) |
| 18-25 | 58.5 | (54.1 - 62.9) | 48.6 | (37.3 - 60.0) | 59.8 | (55.0 - 64.6) | SPA 5 | 70.6 | (60.9 - 80.4) | 74.0 | (54.1 - 93.9) l | 70.2 | (59.6 - 80.8) |
| 26-34 | 66.8 | (62.9 - 70.6) | 51.0 | (41.1 - 60.9) | 69.8 | (65.7 - 73.9) | SPA 6 | 68.5 | (64.5 - 72.6) | 52.7 | (41.5 - 63.9) | 71.5 | (67.2 - 75.8) |
| 35-44 | 70.7 | (67.1 - 74.4) | 60.6 | (49.8 - 71.5) | 72.2 | (68.3 - 76.1) | SPA 7 | 66.3 | (61.1 - 71.5) | 54.8 | (41.0 - 68.6) | 68.6 | (63.0 - 74.2) |
| 45-54 | 71.6 | (67.1 - 76.0) | 56.6 | (44.3 - 68.9) | 73.5 | (68.8 - 78.2) | SPA 8 | 69.6 | (64.9 - 74.4) | 61.8 | (48.1 - 75.5) | 70.5 | (65.4 - 75.6) |
| 55+ | 72.4 | (68.1 - 76.7) | 65.6 | (52.5 - 78.7) | 74.0 | (69.5 - 78.5) | | | | | | | |
| Race/Ethnicity | | | | | | | SD 1 | 66.9 | (62.5 - 71.4) | 52.8 | (41.1 - 64.5) | 68.5 | (63.7 - 73.3) |
| Latino | 68.5 | (66.2 - 70.7) | 56.3 | (49.8 - 62.8) | 70.4 | (68.1 - 72.8) | SD 2 | 68.4 | (65.1 - 71.6) | 53.5 | (44.2 - 62.8) | 71.0 | (67.5 - 74.4) |
| White | 68.4 | (63.0 - 73.8) | 65.9 | (54.2 - 77.5) | 69.0 | (62.9 - 75.2) | SD 3 | 66.8 | (62.5 - 71.2) | 63.3 | (51.4 - 75.2) | 67.6 | (62.9 - 72.3) |
| Black | 66.8 | (61.9 - 71.6) | 50.5 | (35.9 - 65.2) | 69.2 | (64.1 - 74.2) | SD 4 | 68.8 | (64.6 - 73.0) | 55.8 | (43.5 - 68.0) | 71.2 | (66.9 - 75.6) |
| Asian | 68.5 | (62.7 - 74.3) | 47.8 | (31.2 - 64.5) | 70.2 | (64.0 - 76.3) | SD 5 | 72.0 | (67.8 - 76.2) | 64.0 | (51.9 - 76.0) | 73.2 | (68.7 - 77.7) |
| Multi | 61.4 | (49.5 - 73.2) | 68.5 | (44.8 - 92.2) l | 59.7 | (46.2 - 73.2) | | | | | | | |
| Nativity | | | | | | | | | | | | | |
| US Born | 68.3 | (66.0 - 70.6) | 58.9 | (53.1 - 64.7) | 70.2 | (67.7 - 72.6) | | | | | | | |
| Foreign Born | 68.3 | (65.0 - 71.5) | 54.5 | (43.4 - 65.6) | 69.8 | (66.4 - 73.2) | | | | | | | |
| Sexual Orientation | | . , | | . , | | . , | | | | | | | |
| Heterosexual | 69.5 | (67.5 - 71.6) | 57.2 | (51.1 - 63.3) | 71.4 | (69.2 - 73.5) | | | | | | | |
| LGBQ | 59.7 | (53.8 - 65.6) | 55.6 | (43.2 - 68.0) | 61.6 | (55.0 - 68.3) | | | | | | | |
| Other | 64.7 | (57.7 - 71.7) | 53.9 | (33.6 - 74.1) | 66.3 | (58.9 - 73.8) | | | | | | | |

Notes: Regular misuse was defined as misusing Rx medication at least once or twice a week.

PWMRx included those who had ever misused Rx medication.

Only adult surveys (age 18+) included this question.

Non-PWMRx included those who had never misused Rx medication.



Appendix L: Perceived Peer Disapproval

How Would Your Close Friends Feel If You Misused Prescription Medication? (%Strongly Disapprove/Disapprove)

| | (| Overall | | PWMRx | No | n-PWMRx | | (| Overall | | PWMRx | No | on-PWMRx |
|--------------------|------|---------------|------|----------------------------|------|---------------|-------|------|---------------|------|-----------------------------|------|---------------|
| Category | % | 95% C.I. | % | 95% C.I. | % | 95% C.I. | Area | % | 95% C.I. | % | 95% C.I. | % | 95% C.I. |
| LAC | 86.3 | (85.1 - 87.5) | 69.8 | (65.0 - 74.6) | 88.8 | (87.6 - 90.0) | LAC | 86.3 | (85.1 - 87.5) | 69.8 | (65.0 - 74.6) | 88.8 | (87.6 - 90.0) |
| Sex | | | | | | | | | | | | | |
| Male | 83.2 | (81.1 - 85.4) | 66.0 | (59.2 - 72.7) | 87.0 | (85.0 - 89.1) | SPA 1 | 83.1 | (78.5 - 87.7) | 50.1 | (31.1 - 69.0) | 87.2 | (83.3 - 91.1) |
| Female | 88.6 | (87.1 - 90.0) | 74.7 | (68.1 - 81.3) | 90.0 | (88.6 - 91.4) | SPA 2 | 85.9 | (83.1 - 88.6) | 70.6 | (60.1 - 81.1) | 88.2 | (85.5 - 90.9) |
| Age | | | | | | | SPA 3 | 90.3 | (87.7 - 92.9) | 73.0 | (61.7 - 84.2) | 92.4 | (89.9 - 95.0) |
| 12-17 | 87.6 | (85.8 - 89.5) | 64.8 | (52.8 - 76.9) | 88.9 | (87.1 - 90.8) | SPA 4 | 85.5 | (81.7 - 89.3) | 65.5 | (51.3 - 79.8) | 89.0 | (85.5 - 92.5) |
| 18-25 | 83.8 | (80.8 - 86.7) | 70.8 | (60.8 - 80.9) | 85.5 | (82.4 - 88.5) | SPA 5 | 92.5 | (88.6 - 96.4) | 86.4 | (71.9 - 100.0) l | 93.2 | (89.2 - 97.2) |
| 26-34 | 85.8 | (83.0 - 88.6) | 65.8 | (56.6 - 75.1) | 90.1 | (87.5 - 92.8) | SPA 6 | 84.2 | (81.5 - 86.9) | 66.8 | (57.3 - 76.3) | 87.2 | (84.5 - 89.9) |
| 35-44 | 86.0 | (83.2 - 88.9) | 71.1 | (60.8 - 81.4) | 88.3 | (85.5 - 91.1) | SPA 7 | 85.6 | (81.9 - 89.3) | 72.1 | (59.0 - 85.3) | 87.9 | (84.3 - 91.5) |
| 45-54 | 88.5 | (85.3 - 91.7) | 78.1 | (67.8 - 88.5) | 90.0 | (86.6 - 93.3) | SPA 8 | 87.1 | (83.9 - 90.2) | 77.1 | (66.1 - 88.1) | 88.6 | (85.4 - 91.9) |
| 55+ | 86.2 | (82.7 - 89.8) | 67.4 | (54.0 - 80.9) | 89.8 | (86.7 - 93.0) | | | | | | | |
| Race/Ethnicity | | | | | | | SD 1 | 88.8 | (86.1 - 91.5) | 73.3 | (62.9 - 83.7) | 90.6 | (87.9 - 93.3) |
| Latino | 86.0 | (84.6 - 87.5) | 70.1 | (64.2 - 76.0) | 88.4 | (86.9 - 89.8) | SD 2 | 84.9 | (82.7 - 87.1) | 67.3 | (59.2 - 75.3) | 88.2 | (86.1 - 90.3) |
| White | 88.2 | (84.6 - 91.7) | 73.7 | (62.0 - 85.3) | 91.6 | (88.4 - 94.8) | SD 3 | 86.0 | (83.2 - 88.8) | 70.0 | (59.0 - 81.0) | 88.5 | (85.8 - 91.2) |
| Black | 85.2 | (82.0 - 88.4) | 58.6 | (44.8 - 72.5) | 89.4 | (86.7 - 92.1) | SD 4 | 85.7 | (82.8 - 88.7) | 72.9 | (61.4 - 84.5) | 87.7 | (84.9 - 90.5) |
| Asian | 87.6 | (84.2 - 91.1) | 72.6 | (58.5 - 86.6) | 89.2 | (85.7 - 92.7) | SD 5 | 86.3 | (83.3 - 89.3) | 62.9 | (50.6 - 75.2) | 89.6 | (86.9 - 92.3) |
| Multi | 86.5 | (80.9 - 92.1) | 70.7 | (50.3 - 91.1) l | 89.2 | (83.7 - 94.7) | | | | | | | |
| Nativity | | | | | | | | | | | | | |
| US Born | 87.1 | (85.7 - 88.4) | 73.1 | (68.2 - 78.0) | 89.5 | (88.2 - 90.8) | | | | | | | |
| Foreign Born | 85.1 | (82.6 - 87.6) | 62.2 | (51.5 - 72.9) | 87.7 | (85.2 - 90.1) | | | | | | | |
| Sexual Orientation | | | | | | | | | | | | | |
| Heterosexual | 87.6 | (86.3 - 88.9) | 71.6 | (66.0 - 77.1) | 89.9 | (88.7 - 91.2) | | | | | | | |
| LGBQ | 81.3 | (77.6 - 85.1) | 72.1 | (62.7 - 81.5) | 83.8 | (79.9 - 87.8) | | | | | | | |
| Other | 80.2 | (75.0 - 85.4) | 40.6 | (23.3 - 57.9) | 84.6 | (79.5 - 89.6) | | | | | | | |

Notes: PWMRx included those who had ever misused Rx medication.

Non-PWMRx included those who had never misused Rx medication.



Appendix M: Unused Rx Medications

Do you Currently Have Unused or Expired (Left-over) Prescription Medications Where You Live? (%Yes)

| | (| Overall | | PWMRx | No | n-PWMRx | | | Overall | | PWMRx | No | on-PWMRx |
|--------------------|------|---------------|------|-----------------------------|------|---------------|-------|------|---------------|------|----------------------------|------|---------------|
| Category | % | 95% C.I. | % | 95% C.I. | % | 95% C.I. | Area | % | 95% C.I. | % | 95% C.I. | % | 95% C.I. |
| LAC | 19.6 | (18.2 - 21.0) | 20.9 | (17.2 - 24.6) | 19.4 | (17.9 - 20.9) | LAC | 19.6 | (18.2 - 21.0) | 20.9 | (17.2 - 24.6) | 19.4 | (17.9 - 20.9) |
| Sex | | | | | | | | | | | | | |
| Male | 14.8 | (12.8 - 16.8) | 16.1 | (11.7 - 20.6) | 14.4 | (12.1 - 16.6) | SPA 1 | 16.9 | (12.8 - 21.0) | 31.9 | (16.5 - 47.3) | 15.0 | (10.8 - 19.2) |
| Female | 23.2 | (21.4 - 25.1) | 27.0 | (21.0 - 33.0) | 22.8 | (20.9 - 24.8) | SPA 2 | 21.9 | (18.7 - 25.2) | 21.9 | (12.3 - 31.4) | 22.0 | (18.6 - 25.5) |
| Age | | | | | | | SPA 3 | 20.7 | (17.1 - 24.3) | 28.4 | (17.4 - 39.5) | 19.8 | (16.0 - 23.6) |
| 12-17 | 10.8 | (9.1 - 12.5) | 29.1 | (17.8 - 40.5) | 9.8 | (8.1 - 11.4) | SPA 4 | 19.2 | (14.6 - 23.8) | 21.9 | (10.0 - 33.9) | 18.9 | (13.9 - 23.9) |
| 18-25 | 19.6 | (16.2 - 22.9) | 24.0 | (14.7 - 33.3) | 19.1 | (15.5 - 22.7) | SPA 5 | 38.8 | (28.4 - 49.2) | 65.7 | (43.2 - 88.1) l | 35.7 | (24.7 - 46.8) |
| 26-34 | 17.9 | (15.1 - 20.7) | 23.5 | (15.6 - 31.3) | 16.9 | (13.9 - 19.9) | SPA 6 | 16.4 | (13.3 - 19.4) | 14.0 | (7.5 - 20.5) | 16.6 | (13.2 - 20.0) |
| 35-44 | 19.7 | (16.5 - 23.0) | 15.8 | (8.7 - 23.0) | 19.9 | (16.4 - 23.3) | SPA 7 | 17.1 | (13.7 - 20.6) | 13.2 | (6.3 - 20.1) | 17.5 | (13.8 - 21.3) |
| 45-54 | 22.7 | (18.6 - 26.7) | 23.7 | (12.6 - 34.9) | 22.4 | (18.1 - 26.8) | SPA 8 | 21.4 | (17.7 - 25.2) | 26.5 | (14.9 - 38.1) | 21.0 | (17.0 - 24.9) |
| 55+ | 24.9 | (21.0 - 28.8) | 16.4 | (8.9 - 23.9) | 26.6 | (22.2 - 31.0) | | | | | | | |
| Race/Ethnicity | | | | | | | SD 1 | 18.9 | (15.8 - 22.1) | 21.2 | (12.5 - 29.9) | 18.6 | (15.2 - 22.1) |
| Latino | 17.9 | (16.3 - 19.5) | 18.7 | (14.4 - 22.9) | 17.7 | (16.0 - 19.5) | SD 2 | 19.1 | (16.4 - 21.7) | 17.2 | (11.1 - 23.3) | 19.4 | (16.5 - 22.3) |
| White | 29.1 | (24.1 - 34.1) | 28.4 | (17.2 - 39.6) | 29.3 | (23.6 - 34.9) | SD 3 | 22.6 | (19.2 - 26.1) | 30.5 | (19.4 - 41.7) | 21.5 | (17.9 - 25.2) |
| Black | 21.2 | (17.4 - 25.1) | 27.7 | (15.8 - 39.5) | 19.9 | (15.9 - 24.0) | SD 4 | 17.4 | (14.6 - 20.2) | 14.7 | (8.4 - 21.1) | 17.4 | (14.4 - 20.4) |
| Asian | 23.3 | (18.6 - 28.1) | 19.6 | (8.5 - 30.7) | 23.8 | (18.7 - 28.9) | SD 5 | 22.5 | (19.2 - 25.9) | 27.9 | (17.9 - 37.9) | 21.8 | (18.2 - 25.4) |
| Multi | 23.5 | (15.7 - 31.3) | 27.5 | (6.1 - 49.0) l * | 22.8 | (14.5 - 31.1) | | | | | | | |
| Nativity | | | | | | | | | | | | | |
| US Born | 20.3 | (18.7 - 22.0) | 21.1 | (16.9 - 25.4) | 20.2 | (18.4 - 22.0) | | | | | | | |
| Foreign Born | 19.0 | (16.4 - 21.6) | 22.2 | . , | 18.5 | (15.7 - 21.3) | | | | | | | |
| Sexual Orientation | | . , | | . , | | . , | | | | | | | |
| Heterosexual | 19.9 | (18.4 - 21.5) | 19.9 | (15.7 - 24.1) | 19.9 | (18.2 - 21.5) | | | | | | | |
| LGBQ | 23.0 | (18.8 - 27.2) | 23.5 | (14.7 - 32.3) | 22.8 | (18.0 - 27.6) | | | | | | | |
| Other | 13.0 | (9.1 - 16.9) | 29.0 | (12.4 - 45.6) | 11.4 | (7.4 - 15.3) | | | | | | | |

Notes: PWMRx included those who had ever misused Rx medication.

Non-PWMRx included those who had never misused Rx medication.

* The estimate is for planning or policy purposes (RSE is between 30% and 50%); Interpret with caution.



Appendix N: Safe Disposal of Rx

What Do You Think are the Best Ways to Dispose of Unused or Expired (Left-over) Prescription Medications?

| | Dro | p-off Locations | Safe Drug Sheriff Stations | | Flush | Down Toilet | Thr | ow in Trash | Hosp | itals/Pharmacies |
|--------------------|------|-----------------|----------------------------|---------------|-------|---------------|------|---------------|------|------------------|
| Category | % | 95% C.I. | % | 95% C.I. | % | 95% C.I. | % | 95% C.I. | % | 95% C.I. |
| LAC | 34.4 | (32.7 - 36.1) | 26.4 | (24.9 - 28.0) | 23.9 | (22.4 - 25.3) | 23.4 | (21.9 - 24.8) | 18.8 | (17.4 - 20.1) |
| Sex | | | | | | | | | | |
| Male | 31.8 | (29.0 - 34.5) | 25.9 | (23.4 - 28.3) | 23.1 | (20.7 - 25.5) | 23.9 | (21.5 - 26.3) | 18.3 | (16.1 - 20.5) |
| Female | 36.3 | (34.2 - 38.5) | 26.9 | (24.9 - 28.8) | 24.4 | (22.6 - 26.2) | 22.9 | (21.1 - 24.7) | 19.1 | (17.3 - 20.8) |
| Age | | | | | | | | | | |
| 12-17 | 24.4 | (21.5 - 27.3) | 33.3 | (30.1 - 36.6) | 24.4 | (21.5 - 27.4) | 37.7 | (34.6 - 40.9) | 17.1 | (14.6 - 19.7) |
| 18-25 | 29.5 | (25.5 - 33.5) | 27.0 | (23.3 - 30.7) | 25.6 | (21.8 - 29.5) | 32.4 | (28.4 - 36.4) | 17.1 | (14.0 - 20.3) |
| 26-34 | 30.6 | (27.1 - 34.2) | 29.3 | (25.7 - 33.0) | 27.7 | (24.2 - 31.2) | 24.6 | (21.1 - 28.1) | 20.4 | (17.2 - 23.7) |
| 35-44 | 37.2 | (33.1 - 41.4) | 25.0 | (21.2 - 28.8) | 24.2 | (20.8 - 27.7) | 18.5 | (15.2 - 21.7) | 16.8 | (13.8 - 19.7) |
| 45-54 | 39.7 | (35.0 - 44.4) | 21.8 | (17.8 - 25.8) | 21.0 | (17.0 - 25.0) | 16.6 | (13.2 - 20.0) | 17.8 | (14.1 - 21.4) |
| 55+ | 41.9 | (37.3 - 46.4) | 23.7 | (19.8 - 27.6) | 20.1 | (16.5 - 23.7) | 15.3 | (11.9 - 18.6) | 22.5 | (18.6 - 26.4) |
| Race/Ethnicity | | | | | | | | | | |
| Latino | 32.7 | (30.7 - 34.7) | 25.0 | (23.2 - 26.8) | 24.1 | (22.3 - 25.9) | 24.6 | (22.8 - 26.3) | 17.7 | (16.1 - 19.3) |
| White | 46.5 | (41.0 - 51.9) | 32.2 | (27.2 - 37.3) | 19.5 | (15.4 - 23.5) | 16.5 | (12.9 - 20.1) | 21.7 | (17.1 - 26.2) |
| Black | 34.1 | (29.5 - 38.6) | 23.8 | (19.9 - 27.7) | 31.6 | (27.4 - 35.9) | 18.4 | (15.0 - 21.7) | 19.4 | (15.5 - 23.2) |
| Asian | 37.1 | (31.5 - 42.7) | 37.3 | (31.6 - 42.9) | 18.5 | (13.9 - 23.0) | 24.8 | (20.1 - 29.5) | 25.6 | (20.5 - 30.6) |
| Multi | 35.5 | (26.7 - 44.2) | 33.9 | (25.2 - 42.5) | 26.6 | (18.1 - 35.1) | 27.3 | (19.4 - 35.1) | 29.2 | (21.0 - 37.5) |
| Nativity | | | | | | | | | | |
| US Born | 34.4 | (32.4 - 36.4) | 29.6 | (27.7 - 31.5) | 25.0 | (23.3 - 26.7) | 24.5 | (22.8 - 26.2) | 19.4 | (17.8 - 21.1) |
| Foreign Born | 34.2 | (31.0 - 37.4) | 20.1 | (17.4 - 22.8) | 21.9 | (19.0 - 24.7) | 21.2 | (18.4 - 23.9) | 17.0 | (14.5 - 19.5) |
| Sexual Orientation | | - | | · | | | | | | |
| Heterosexual | 35.7 | (33.8 - 37.7) | 27.2 | (25.5 - 29.0) | 23.1 | (21.5 - 24.8) | 22.5 | (20.9 - 24.0) | 19.1 | (17.5 - 20.6) |
| LGBQ | 32.7 | (28.1 - 37.3) | 29.9 | (25.3 - 34.4) | 28.5 | (24.1 - 32.9) | 30.4 | (25.6 - 35.1) | 20.8 | (16.8 - 24.7) |
| Other | 26.5 | (21.1 - 32.0) | 16.4 | (12.1 - 20.6) | 23.3 | (18.2 - 28.4) | 24.7 | (19.1 - 30.3) | 15.5 | (10.9 - 20.2) |

Notes: Respondents selected all choices that applied.



Appendix N: Safe Disposal of Rx (Cont.)

| | Do | n't Know | Mix a | and Throw‡ | C | Other | G | ive Away |
|--------------------|------|---------------|-------|---------------|-----|---------------|-----|-------------|
| Category | % | 95% C.I. | % | 95% C.I. | % | 95% C.I. | % | 95% C.I. |
| LAC | 16.9 | (15.5 - 18.2) | 4.5 | (3.8 - 5.2) | 1.8 | (1.3 - 2.3) | 1.3 | (0.9 - 1.7) |
| Sex | | | | | | | | |
| Male | 19.0 | (16.7 - 21.4) | 3.5 | (2.6 - 4.4) | 1.5 | (0.7 - 2.3) | 2.0 | (1.3 - 2.8) |
| Female | 15.2 | (13.7 - 16.8) | 5.2 | (4.3 - 6.1) | 2.0 | (1.4 - 2.6) | 0.8 | (0.4 - 1.1) |
| Age | | | | | | | | |
| 12-17 | 23.1 | (20.6 - 25.5) | 6.1 | (4.6 - 7.6) | 1.2 | (0.6 - 1.8) | 1.5 | (0.8 - 2.2) |
| 18-25 | 18.5 | (15.4 - 21.6) | 5.0 | (3.3 - 6.7) | 1.5 | (0.3 - 2.6)* | 2.4 | (0.8 - 3.9) |
| 26-34 | 16.0 | (12.8 - 19.2) | 4.6 | (3.1 - 6.1) | 0.9 | (0.2 - 1.6)* | 1.2 | (0.5 - 1.9) |
| 35-44 | 16.6 | (13.2 - 20.0) | 3.8 | (2.1 - 5.5) | 1.0 | (0.3 - 1.8)* | 1.1 | (0.4 - 1.9) |
| 45-54 | 14.0 | (10.6 - 17.4) | 3.0 | (1.6 - 4.4) | 1.9 | (0.8 - 3.0) | 1.1 | (0.1 - 2.1) |
| 55+ | 14.7 | (11.1 - 18.3) | 4.9 | (3.2 - 6.7) | 4.2 | (2.1 - 6.2) | 0.8 | (0.1 - 1.5) |
| Race/Ethnicity | | | | | | | | |
| Latino | 17.9 | (16.3 - 19.6) | 4.2 | (3.5 - 5.0) | 1.9 | (1.3 - 2.5) | 1.1 | (0.7 - 1.5) |
| White | 11.4 | (8.1 - 14.7) | 6.1 | (3.5 - 8.8) | 1.4 | (0.2 - 2.6)* | 1.9 | (0.4 - 3.3) |
| Black | 16.3 | (12.8 - 19.8) | 3.7 | (1.9 - 5.5) | 2.6 | (1.1 - 4.2)* | 1.0 | (0.1 - 1.8) |
| Asian | 13.4 | (9.7 - 17.0) | 5.6 | (3.2 - 8.0) | 0.1 | (0.0 - 0.2)** | 3.6 | (1.6 - 5.6) |
| Multi | 16.7 | (10.2 - 23.3) | 9.3 | (3.6 - 15.0)* | 1.4 | (0.0 - 3.1)** | 0.6 | (0.0 - 1.5) |
| Nativity | | | | | | | | |
| US Born | 15.9 | (14.4 - 17.4) | 4.8 | (4.0 - 5.6) | 1.7 | (1.1 - 2.2) | 1.3 | (0.9 - 1.8) |
| Foreign Born | 18.8 | (16.0 - 21.6) | 4.1 | (2.8 - 5.4) | 2.2 | (1.1 - 3.3) | 1.3 | (0.6 - 1.9) |
| Sexual Orientation | | | | | | | | , |
| Heterosexual | 15.8 | (14.3 - 17.3) | 4.2 | (3.5 - 4.9) | 1.8 | (1.2 - 2.4) | 1.2 | (0.8 - 1.6) |
| LGBQ | 16.4 | (13.2 - 19.7) | 6.6 | (4.3 - 8.9) | 1.9 | (0.6 - 3.1)* | 2.9 | (1.4 - 4.4) |
| Other | 24.7 | (19.6 - 29.8) | 4.9 | (2.5 - 7.3) | 1.3 | (0.0 - 2.7)** | 0.3 | (0.0 - 0.8) |

What Do You Think are the Best Ways to Dispose of Unused or Expired (Left-over) Prescription Medications?

Notes: Respondents selected all choices that applied.

+ "Mix and throw" is defined as mixing with other materials (e.g., cat litter) and throwing in the trash.

"Other" responses included "keep them", "sell them", "harm reduction locations", etc.

* The estimate is for planning or policy purposes (RSE is between 30% and 50%); Interpret with caution.

** The estimate is statistically unstable (RSE > 50%); Interpret with caution.



Appendix O: Attitudes Towards Sharing Rx Medications

"It Is Okay To Share Prescription Medications With Those Who Need It" (%Strongly Agree/Agree)

| | C | Verall | F | PWMRx | No | n-PWMRx | | 0 | verall | | PWMRx | No | on-PWMRx |
|--------------------|------|---------------|------|------------------------------|------|---------------|-------|------|---------------|------|------------------------------|------|---------------|
| Category | % | 95% C.I. | % | 95% C.I. | % | 95% C.I. | Area | % | 95% C.I. | % | 95% C.I. | % | 95% C.I. |
| LAC | 14.0 | (12.8 - 15.1) | 23.8 | (19.9 - 27.7) | 12.5 | (11.3 - 13.7) | LAC | 14.0 | (12.8 - 15.1) | 23.8 | (19.9 - 27.7) | 12.5 | (11.3 - 13.7) |
| Sex | | | | | | | | | | | | | |
| Male | 16.1 | (14.1 - 18.1) | 26.2 | (20.5 - 31.8) | 14.1 | (12.0 - 16.1) | SPA 1 | 12.6 | (9.3 - 16.0) | 26.8 | (11.9 - 41.7) | 10.9 | (7.6 - 14.2) |
| Female | 12.4 | (11.0 - 13.8) | 20.7 | (15.6 - 25.8) | 11.5 | (10.1 - 12.9) | SPA 2 | 11.4 | (9.1 - 13.6) | 21.8 | (12.7 - 31.0) | 9.7 | (7.5 - 11.9) |
| Age | | | | | | | SPA 3 | 17.0 | (13.6 - 20.4) | 34.8 | (23.6 - 46.0) | 14.9 | (11.3 - 18.5) |
| 12-17 | 18.8 | (16.5 - 21.1) | 40.1 | (27.5 - 52.6) | 17.6 | (15.3 - 20.0) | SPA 4 | 14.8 | (11.1 - 18.6) | 26.2 | (14.0 - 38.4) | 12.8 | (9.0 - 16.6) |
| 18-25 | 18.6 | (15.3 - 21.8) | 33.7 | (23.6 - 43.9) | 16.7 | (13.3 - 20.2) | SPA 5 | 20.3 | (12.2 - 28.4) | 45.8 | (17.1 - 74.5) l * | 17.3 | (9.3 - 25.3) |
| 26-34 | 14.7 | (11.9 - 17.4) | 27.5 | (19.0 - 35.9) | 12.0 | (9.2 - 14.8) | SPA 6 | 13.0 | (10.4 - 15.6) | 26.5 | (17.6 - 35.5) | 10.7 | (8.1 - 13.4) |
| 35-44 | 13.1 | (10.3 - 15.9) | 31.1 | (20.6 - 41.6) | 10.3 | (7.6 - 13.1) | SPA 7 | 11.8 | (9.0 - 14.6) | 13.2 | (5.8 - 20.7) | 11.6 | (8.6 - 14.7) |
| 45-54 | 8.7 | (6.5 - 10.9) | 10.9 | (5.1 - 16.7) | 8.5 | (6.1 - 10.9) | SPA 8 | 17.5 | (14.1 - 20.9) | 23.1 | (11.9 - 34.3) | 16.8 | (13.3 - 20.4) |
| 55+ | 11.5 | (8.5 - 14.5) | 11.7 | (4.9 - 18.4) | 11.3 | (8.0 - 14.6) | | | | | | | |
| Race/Ethnicity | | | | | | | SD 1 | 15.5 | (12.7 - 18.3) | 23.0 | (14.9 - 31.1) | 14.4 | (11.4 - 17.4) |
| Latino | 13.2 | (11.9 - 14.6) | 21.7 | (17.2 - 26.3) | 12.0 | (10.6 - 13.4) | SD 2 | 12.7 | (10.6 - 14.8) | 23.3 | (16.0 - 30.6) | 11.0 | (8.9 - 13.2) |
| White | 16.7 | (12.6 - 20.7) | 29.7 | (18.4 - 41.1) | 13.7 | (9.5 - 17.8) | SD 3 | 12.3 | (9.9 - 14.8) | 27.2 | (16.7 - 37.8) | 10.0 | (7.7 - 12.3) |
| Black | 14.3 | (11.1 - 17.6) | 29.9 | (17.2 - 42.5) | 12.0 | (8.9 - 15.1) | SD 4 | 14.8 | (12.2 - 17.3) | 19.6 | (11.6 - 27.6) | 14.2 | (11.5 - 17.0) |
| Asian | 18.3 | (14.2 - 22.3) | 26.5 | (14.2 - 38.8) | 17.6 | (13.4 - 21.9) | SD 5 | 14.6 | (11.9 - 17.3) | 30.3 | (19.9 - 40.6) | 12.4 | (9.7 - 15.1) |
| Multi | 15.3 | (9.3 - 21.2) | 36.3 | (14.6 - 58.1) l * | 11.6 | (5.9 - 17.3) | | | | | | | |
| Nativity | | | | | | | | | | | | | |
| US Born | 15.7 | (14.3 - 17.2) | 29.6 | (24.7 - 34.5) | 13.5 | (12.0 - 14.9) | | | | | | | |
| Foreign Born | 10.8 | (8.9 - 12.8) | 9.7 | (5.0 - 14.4) | 10.8 | (8.7 - 12.9) | | | | | | | |
| Sexual Orientation | | | | - | | | | | | | | | |
| Heterosexual | 14.3 | (12.9 - 15.6) | 25.2 | (20.4 - 29.9) | 12.7 | (11.4 - 14.1) | | | | | | | |
| LGBQ | 15.8 | (12.7 - 18.9) | 22.8 | (15.2 - 30.4) | 14.5 | (11.0 - 18.0) | | | | | | | |
| Other | 10.3 | (7.0 - 13.5) | 11.9 | (2.7 - 21.0)* | 10.2 | (6.7 - 13.6) | | | | | | | |

Notes: PWMRx included those who had ever misused Rx medication.

Non-PWMRx included those who had never misused Rx medication.

* The estimate is for planning or policy purposes (RSE is between 30% and 50%); Interpret with caution.



Los Angeles County Department of Public Health

Barbara Ferrer, Ph.D., M.P.H., M.Ed. Director

Muntu Davis, M.D., M.P.H. Health Officer

Anish P. Mahajan, M.D., M.S., M.P.H Chief Deputy Director

Rashmi Shetgiri, M.D., M.S. Chief Science Officer **Health Outcomes and Data Analytics Division**

Tina Kim, Ph.D., M.A. Chief

Katherine Bercovitz, Ph.D., M.A. Martha Medina, M.P.H.

Substance Abuse Prevention and Control Bureau

Gary Tsai, M.D., FAPA, FASAM Bureau Director

Acknowledgements: Special thanks to Prevention Service Division and Rafael Vasquez, Ph.D., M.A. for mobilizing prevention service providers and support throughout the project; Paul Simon, M.D., M.P.H., Rashmi Shetgiri, M.D., M.S. Chief Science Officer, and Amy Lightstone, M.P.H., M.A. for their review and contribution to the 2017 CNA report, which we have adopted/replicated for this report and their review of the 2nd CNA Survey Questionnaire; Diana Khuu, Ph.D., M.P.H. for population weights; Negassi Gebrekidan M.S., for maps and geographic data processing; Silvia Tejeda, Ph.D., M.P.H., Amanuel Abraham M.S., M.S.W. and Erik Aguilar, B.A., for teleform design and assistance; Tina Atamian, M.S. for Armenian translation assistance; Jamenie Lazaro, M.P.H., for assistance with preparing survey materials for providers; Ragini Vazirani, M.B.B.S., M.P.H., Rocio, Nunez, B.A., and Shahe Kaimatlian, B.A., for assisting with data entry and validation.

Suggested Citation:

Prescription Medication Misuse and Public Perceptions in Los Angeles County: Findings from the 2022 Community Needs Assessment. Health Outcomes and Data Analytics, Substance Abuse Prevention and Control, Los Angeles County Department of Public Health, April 2024.

For more information about this report, please contact Dr. Tina Kim at tkim@ph.lacounty.gov.